

This report may be cited as follows:
Dawson, Laura, and Dan Ciuriak. "Chasing China: Why an economic agreement with China is necessary for Canada's continued prosperity." Dawson Strategic and Ciuriak Consulting. January 2016.
Acknowledgements: The authors would like to thank Yamily Camacho, Jeffrey Phillips, Janet Neilson, and Kyle Larkin of Dawson Strategic: Noah Arshinoff: and Ali Dadkhah and Jingling Yiao of Ciuriak Consulting for their outstanding contribution
of Dawson Strategic; Noah Arshinoff; and Ali Dadkhah and Jingling Xiao of Ciuriak Consulting for their outstanding contribution to this report. This report was supported by the Canadian Council of Chief Executives and
the Canada China Business Council. Report design by Foothills Graphics.

www.ciuriakconsulting.com

dawson strategic

www.dawsonstrat.com

Table of Contents

Executive Summary2
China is Integral to Canada's Economic Strategy2
Economic Benefits of Increased Trade With China2
The Competition is Moving Past Us2
The Path Ahead2
Why Does Trade with China Matter?4
Canada-China Economic Profile5
Good But Not Great5
Key Elements of Chinese Demand6
The Policy Dimension: Cool Politics and Warm Economics8
Canadian Attitudes Towards China9
China is Not for the Timid or the Ill-prepared 10
Small Steps Forward
Other Sources of Activism
Trajectory of China's Trade Policy and the Agreement with Australia
The China-Australia Free Trade Agreement: Results and Lessons for Canada
Renefits to Australia 17

Implications and Opportunities for Canada18
Economic Analysis of a Prospective Canada-China FTA (CCFTA)
The Path Forward22
Conclusions22
Recommendations23
Immediately23
Within 12 Months23
Within 18 Months23
Annex 1: Tabular Data24
Table A: Summary of the Impacts of the CCFTA by Region
Table B: Sectoral Impacts in Canada: Canadian Exports and Production (CAD millions at 2015 prices) 25
Table C: Impact of the CCFTA on Canada – Macroeconomic Indicators
Table D: Impact of the CCFTA on China – Macroeconomic Indicators
References

Chasing China: Why an economic agreement with China is necessary for Canada's continued prosperity

By Laura Dawson and Dan Ciuriak

Executive Summary

China is Integral to Canada's Economic Strategy

With a GDP more than six times that of Canada's and growth that is three times faster than Canada's, China is quickly becoming the world's largest economy. Although Canada has been increasing its economic relationship with China, its approach has been inconsistent, even as China is aggressively securing partnerships with other western countries. Canada risks being left out of China's economic growth plans, to the detriment of Canadian manufacturers and exporters.

Economic Benefits of Increased Trade With China

A free trade agreement between Canada and China would increase Canadian exports by some \$7.7 billion¹ and Canadian GDP by about \$7.8 billion (or 0.14%) by 2030, helping to create an additional 25,000 Canadian jobs across all skill levels, raising wage rates as the demand for Canadian labour increases.

At the sectoral level, annual automotive exports to China will increase by more than \$1.4 billion, chemicals/rubber/plastics by some \$688 million, machinery and equipment by \$584 million, and approximately \$1.7 billion more in exports of oil seeds and vegetable oil.

Economic gains would also be generated through lower-priced imports for consumers and manufacturers. Deepened trade with a large and growing market will mark an important turning point in Canada's trade diversification away from the United States, towards the world.

The Competition is Moving Past Us

The China-Australia Free Trade Agreement (ChAFTA) signed in June 2015 provides many best-ever commitments from China, eliminating 95 percent of tariffs within a decade. Australia will benefit from reduced or eliminated tariffs for key export sectors and increased access for service providers. Australia's gains in China will displace Canadian exporters of competing goods and services until Canada achieves similar market access commitments. On the positive side, the ChAFTA provides a template for an agreement text with China that will accelerate Canada's negotiating process.

The Path Ahead

Canada has a narrow window in which to negotiate closer economic ties with China but, after delaying for a decade, the window is rapidly closing. The assumptions about mutual economic complementarity that prompted the commitment to closer ties become less relevant with every year that passes. At the same time, the election of Prime Minister Justin Trudeau provides an important opportunity to reset the relationship, especially given the extraordinarily high esteem that the Chinese still maintain for Prime Minister Pierre Trudeau; he was the first Canadian prime minister to visit China and he led other western countries in granting official diplomatic recognition to the People's Republic of China.²

If Canada were to become the first country in the Americas to secure a trade deal with China, it would not only benefit from direct trade opportunities, it would also be a magnet for investors from third countries wishing to take advantage of Canada's privileged access. Australia has shown that a meaningful trade deal with China can be negotiated and Australian companies now have an advantage in almost every area in which they compete with Canada.

- 1 All figures in this report in Canadian dollars unless indicated.
- David Mulroney, "Middle Power, Middle Kingdom: What Canadians Need to Know About China in the 21st Century", (Toronto: Allen Lane 2015), 16. See also Paul Welitzkin, "Trudeau Victory May Bolster Chances for FTA with China", China Daily News, (21 October 2015).

Chasing China: Why an economic agreement with China is necessary for Canada's continued prosperity

"In 2013, the government's crowning economic success was a free trade agreement with the E.U., no small achievement. In 2014, we signed a deal with South Korea. No one seemed to notice that there was a China-sized hole in our trade policy." 3

Pierre Trudeau was one of the first world leaders to grant diplomatic recognition to the People's Republic of China (PRC), setting in motion a framework for engagement that spans nearly five decades. During the Chretien era, Premier Zhu Rongji described Canada as a "best friend" of China. In 2005, China granted Canada strategic partnership status – a high-level relationship that signals Canada's importance "to the multiple layers of the Chinese government and to its firms."

Building on this strategic partnership, the roadmap for closer economic engagement was laid out in the 2012 *Canada-China Economic Complementarities Study*⁵ produced by the two governments. It provides a detailed agenda for closer trade relations, both in traditional areas of interest such as resources and agriculture, as well as new areas such as technology and sustainable development. This was a peak period in bilateral relations, marked by the conclusion of negotiations for a Foreign Investment Protection and Promotion Agreement (FIPA) and amendments to the Canada-China Nuclear Cooperation Agreement allowing sales of Saskatchewan uranium to Chinese nuclear power plants.

But Chinese investment in Canada's energy sector, particularly the 2013 acquisition of Nexen by the China

National Offshore Oil Corporation (CNOOC), spooked the Government of Canada and its Cabinet and triggered a wave of suspicion about Chinese state-owned enterprise (SOE) activity, resulting in stricter rules clearly intended for China. The Harper government wavered in its support for closer ties with China. Almost overnight any discussion of formalizing a free trade agreement with China disappeared, even as Canada launched negotiations with other Asian partners through the Trans-Pacific Partnership (TPP).⁶

The idea is not to ignore fundamental differences but to find ways to manage the difficulties. This cannot be achieved without clear lines of engagement and communication.

With Canada sending mixed signals, China has moved on to other partners, completing free trade agreements with Australia and South Korea in 2015. Australia's privileged market access will make Canada's competing exports in key sectors such as pork and coal up to 20 percent more expensive, in relative terms, for Chinese buyers.⁷

The window of opportunity has not closed entirely. China continues to make welcoming overtures to Canada⁸ and securing the renminbi (RMB) hub in 2015 indicates that

- 3 Mulroney (2015), 284.
- 4 Paul Evans, "A Strategic Partnership With China: What's in a Name?", Asia Pacific Council of Canada, (29 September 2005).
- 5 Department of Foreign Affairs, Trade and Development Canada, "Canada-China Economic Complementarities Study", (2013).
- 6 The Trans-Pacific Partnership signatories are Australia, Brunei, Canada, Chile, Japan, Singapore, Malaysia, Mexico, New Zealand, Peru, the United States, and Vietnam.
- 7 Explained in more detail in the analytic part of this report.
- 8 For example, in a May 2015 speech at the National Forum on Chinese Investment in Canada, Yu Benlin, Minister Counselor Economic and Commercial Affairs, Embassy of China in Canada, called for increased momentum in investment and trade relations.

all is not lost. But China's patience cannot last forever. Nor can the benefits identified in the 2012 *Canada-China Economic Complementarities Study* continue to be relevant in a changing global economy.

In November 2014, Prime Minister Harper and Premier Li Keqiang agreed to a Foreign Affairs Ministers Dialogue and a Canada-China Economic and Financial Strategic Dialogue that was set to begin in 2015. Canada once again failed to take the advantages offered and neither of these dialogues have been set in motion, despite the non-threatening contribution these initiatives could make to improved understanding and closer cooperation. Even the planned step of launching a civil society dialogue as a pre-cursor to the FTA was continually delayed by the Harper government.⁹ A further example of Canadian ambivalence was turning down the opportunity to join the Asian Infrastructure Investment Bank (AIIB) in June 2015.

China is worth the effort. The country is still on track to become the world's largest economy by 2030. In September 2015, China, not Canada, ranked as the United States' largest trading partner for the first time. Even though recent declines have pushed China's annual growth forecasts down from more than 7 percent to around 6.5 percent, It his is still much faster than growth rates in the United States or Canada (see Table 1).

Table 1: Comparing Size, Growth and Import Rates, 2014

	GDP (trillion current USD)	GDP Growth Rate (percent)	Imports of Goods and Services as percent of GDP
Canada	1.8	2.5	32.5
United States	17.4	2.4	16.5*
China	10.4	7.4	18.9

Source: World Bank National Accounts Data *2013 data

Meanwhile, Canadians remain concerned about cybersecurity and industrial espionage, not to mention human rights and territorial expansion. As David Mulroney, a former Canadian Ambassador to China, says, the idea is not to ignore fundamental differences but to find ways to manage the difficulties. ¹² This cannot be achieved without clear lines of engagement and communication.

Doing nothing does not mean staying the same, it means falling further behind. Canada must act quickly and decisively to ensure that the China-sized hole in Canada's trade policy does not create lasting damage from which we cannot recover. Moreover, economic engagement cannot exist without participation in regional and bilateral dialogues on security, stability, society and the environment. The U.S.-China relationship will be the focal point of international relations in the coming decades. Without a plan for managing relations between two giants, Canada risks getting stepped on or pushed aside.

Why Does Trade with China Matter?

Canada has been attempting to diversify away from the United States by deepening trade ties around the world. Free trade agreements (FTAs) have been brought into force with Peru (2009), Colombia (2011), Jordan (2012), Panama (2013), Honduras (2014) and South Korea (2015). Canada has also concluded negotiations with the European Union (2014), Ukraine (2015) and TPP member countries (2015). What is notable, however, is that with the exception of the European Union Comprehensive Economic and Trade Agreement and the TPP, few of these agreements represent significant market potential for Canada and only a handful of countries (South Korea, Colombia, Peru) could be considered fast growing. 14

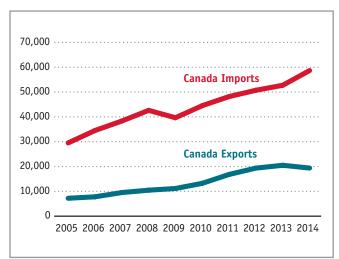
With Canada negotiating trade agreements around the world, China is the glaring omission. The International Monetary Fund (IMF) announced near the end of 2014 that, adjusted for purchasing power parity (PPP), China had overtaken the United States as the world's largest economy in real terms. 15 Although the absolute size of China's economy is still smaller than the U.S., when adjusted for purchasing power, China's GDP in 2014 stood at US\$17.6 trillion compared to the US\$17.4 trillion for the United States. Although many are debating the future momentum of China's growth, 16 its continued positive growth and its importance as a global market is incontrovertible. 17

- The output of the two proposed dialogues together would be very similar to the economic mandate of the U.S.-China Strategic and Economic Dialogue, a bilateral mechanism responsible for significant advances in U.S.-China commercial relations.
- 10 Or shortly thereafter: U.S. Department of Agriculture estimates that U.S. GDP in 2030 will be \$24.8 trillion and China's at \$22.2.
- 11 Edward Wong, "China aims for 6.5% Economic Growth Over Next 5 Years, Xi Says", New York Times, (3 November 2015).
- 12 Mulroney (2015), 285.
- 13 Department of Foreign Affairs, Trade and Development Canada, Canada's Free Trade Agreements.
- 14 Negotiations have been launched but not completed with Japan, India, and Singapore for bilateral FTAs.
- 15 International Monetary Fund, World Economic Outlook Database 2014, (2014).
- 16 Bloomberg Business, "Roubini says Chinese Economy Will See Bumpy Landing", Bloomberg Business Video, (30 July 2015).
- Harinder Kohli, Ashok Sharma, and Anil Sood, "Realizing the Asian Century: A Strategic Framework" in H. Kohli, A. Sharma, and A. Sood (Eds.), Asia 2050: Realizing the Asian Century, (Sage Publications, 8 September 2011), 63-70.

Canada-China Economic Profile

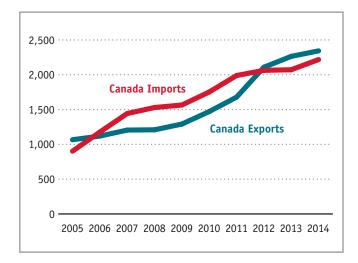
China is Canada's second-largest trading partner. By 2014, two-way bilateral merchandise trade totaled \$78 billion, up 53.6 percent over the previous five years. 18 Total foreign direct investment (FDI) between Canada and China increased more than eleven times between 2005 and 2014, to a total of \$31.8 billion. FDI in Canada from China reached \$25.1 billion in 2014, a 27-fold increase over ten years. 19 Note that the Statistics Canada data does not include Chinese investment coming to Canada through third countries. When these figures are added, the China Institute at the University of Alberta estimates that the stock of Chinese FDI in Canada stands at about \$60 billion. 20

Figure 1: Canada-China Trade in Goods, 2005-2014 (Millions of CAD)



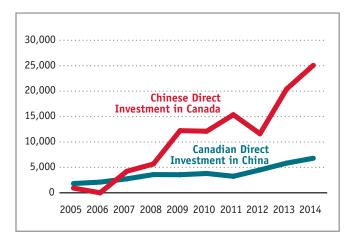
Source: Industry Canada, Trade Data Online.

Figure 2: Canada-China Trade in Services, 2005-2014 (Millions of CAD)



Source: Statistics Canada. Table 376-0036.

Figure 3: Canada-China Direct Investment, 2005-2014 (Millions of CAD)



Source: Statistics Canada. Table 376-0051. Note: Data for 2006 was suppressed.

Good But Not Great

As Figures 1 through 3 illustrate, Canada's trade and investment relationship with China has been increasing in absolute terms but, in relative terms, Canada is not keeping up with the competition. From Figure 4 it is clear that both Australia and the United States are outpacing Canada in terms of export growth. And a closer look at Canada's

¹⁸ Author's calculations with data from Trade Data Online, Industry Canada. Accessed July 27, 2015.

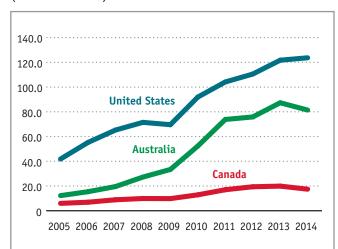
¹⁹ Author's calculations with data from Statistics Canada, "International investment position, Canadian direct investment abroad and foreign direct investment in Canada", Table 376-0051. Accessed July 27, 2015.

²⁰ Reported in speech by Guy Saint-Jacques, Canadian Ambassador to China, to the Canada-China Business Council, (3 November 2015).

exports to China (Figure 5) shows minimal or negative growth since 2012.

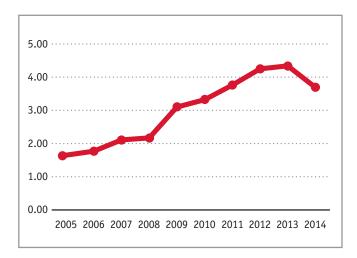
Figure 4: Comparing Canada, Australia and U.S Exports to China, 2005-2014

(Billions of USD\$)



Source: World Bank, World Integrated Trade Solution WITS.

Figure 5: Canada's Exports to China as a Percentage of Total, 2005-2014



Source: Industry Canada, Trade Data Online.

Key Elements of Chinese Demand

If the Government of Canada decided to focus its trade strategy on capturing a larger share of Chinese demand, what would this demand look like? What are the areas of complementarity?

Chinese demand is driven by the need for energy and minerals to fuel its transformation to a modern, developed economy that can sustain 1.3 billion people. McKinsey & Company estimate that China will account for over 40 percent of the global growth in energy demand by 2030.²¹

Canadian oil shipments to China are negligible (less than 2 percent of exports) due to producers' inability to transport oil to deep water ports (except for transshipments through the United States). Changes in domestic pipeline infrastructure could break the chokepoints but, in the meantime, China is a rich market for Canadian coal and potash.

China consumes 50 percent of the world's thermal coal and accounts for 20 to 30 percent of the world's coal imports, but that level is expected to peak in the next five years as investments in renewable energy begin to pay off. ²² As one of the top eight global exporters of coal, Canada has a short but lucrative market window. ²³ Meanwhile, Saskatchewan's Canpotex is helping to meet China's demand for fertilizer. In 2014, Canada exported nearly \$400 million in potash to China and Canpotex has supply contracts in place to guarantee sales volumes through 2017.

Despite its reliance on traditional energy sources, the Chinese government recognizes the environmental stresses created by economic transformation and it is making massive investments in green technology. China was responsible for a third of global spending on clean energy in 2014, some \$89.5 billion. In order to help cut carbon emissions, the Chinese government is committed to obtaining 20 percent of its energy from renewables and nuclear power by 2030.²⁴ This represents a major opportunity for Canada.²⁵ Clean technology is one of Canada's fastest growing sectors, expanding by nearly 10 percent a year since 2011.²⁶

By 2030, there will be some 2 billion consumers in the Asian middle class, requiring major investments in physical

- 21 McKinsey & Company, "Canada-China relations: Keeping up the momentum", Report for the Canadian Council of Chief Executives, (June 2014), 3.
- 22 Rohan Somwanshi, "Coal exporters not backing down despite glut: Could China enter the market too?", (Institute for Energy Economics and Financial Analysis, 30 July 2014).
- 23 Mark L. Clifford, "China's Economic Slowdown: We may have seen peak coal", Forbes: Asia, (3 September 2015).
- 24 Bloomberg News, "China to Boost \$100 Billion Green Bond Market for Renewables", Bloomberg Business, (2 November 2015).
- 25 Analytica Advisors Inc, "2014 Canadian Clean Technology Industry Report", (2014), XXIII.
- 26 Analytica Advisors Inc, "2014 Canadian Clean Technology Industry Report", (2014), XVII-XVIII.

and social infrastructure to sustain them.²⁷ In China alone, it is estimated that there will be 326 million new urban middle-class consumers created between 2014 and 2030 and the total middle class population will reach 854 million by 2030, the largest middle class of any country in the world.²⁸

Canada is well placed to serve China's demand for goods and services related to rapid urbanization. China has gone from a 30 percent urbanization rate in 1994 to 53 percent in 2014, meaning that roughly 300 million people (a quarter of China's population) have moved from the countryside to cities in just two decades.²⁹ Building cities and moving people requires building materials – such as Canadian wood products – and transportation – such as Canadian rail cars and aircraft – and the engineering and transportation know-how to make it all work. The importance of exporting knowledge-based services has taken on a greater urgency as November 2015 Statistics Canada data shows the highest rates of professional, scientific, and technical job loss in Canada since the recession.³⁰

The expansion of China's cities also means that fewer people are in the countryside growing their own food, thus the demand for imported food is rising sharply. What is more, the higher incomes of city-dwellers means that more Chinese consumers can afford the variety and novelty of imported food products. Imports of food, live animals (used mainly for food), oils, beverages and tobacco increased from US\$2.3 billion in 1994 to US\$100.8 billion in 2013.³¹

Proteins are particularly important. China's market for meat is expected to grow by 60 percent by 2030.³² Steady increases are predicted for imports of pork, beef and poultry as well as grains and legumes.³³ However, with the concessions China has made to Australia in ChAFTA (discussed later in this report), Canada's meat sector may be pushed out of China's market.

Oilseed products, particularly canola, are key to Canada's export prospects. In 2013-2014 Chinese demand accounted for nearly two-thirds of all global oilseed shipments. In 2014, canola was the number one Canadian export to China, valued at nearly \$2.3 billion.³⁴

Building cities and moving people requires building materials – such as Canadian wood products – and transportation – such as Canadian rail cars and aircraft – and the engineering and transportation know-how to make it all work.

The relationship between Canada and China has grown beyond trade in goods. Person-to-person connections have generated rising levels of immigration and temporary movement. In 2013 there were over 1.3 million Canadians of Chinese heritage³⁵ and 1.1 million Canadians claimed a Chinese language as their mother tongue in the 2011 Census.³⁶

An increase in personal linkages is accompanied by increased consumption of related services such as education and tourism as well as commercial and real estate investment. More than 128,000 Chinese nationals held a valid study permit at some point in 2014, with an estimated economic impact of about \$4 billion annually.³⁷ Approximately 410,000 Chinese tourists visited Canada in 2013 and that number is expected to increase by 20 percent every year.³⁸

China is Canada's top source of foreign students, one of the top three sources of immigrants and the fourth

- 27 Wendy Dobson, "Canada, China, and Rising Asia: A Strategic Proposal", Canadian Council of Chief Executives and Canada China Business Council, (25 October 2011), 19.
- 28 David Scutt, "China's rising middle class will create opportunities the world has never seen before", Business Insider, (14 May 2015).
- 29 Shannon Tiezzi, "Urbanization with Chinese Characteristics", The Diplomat, (12 February 2015).
- 30 Michael Babad, "Canada losing high-paying jobs for first time since the recession", The Globe and Mail, (11 November 2015).
- 31 Author's calculations with data from National Bureau of Statistics of China, "Value of Imports and Exports by Category of Commodities (Customs Statistics)", China Statistical Yearbook 1996, and "Value of Imports and Exports of Goods by HS Section and Division", China Statistical Yearbook 2014. Accessed 13 October 2015.
- 32 McKinsey & Company (2014), 3.
- 33 James Hansen and Fred Gale, "China in the Next Decade: Rising Meat Demand and Growing Imports of Feed", USDA Economic Research Service, (United States Department of Agriculture, 7 April 2014).
- 34 Adam Sharpe and Sandra Boga, "Chinese demand remains key to global oilseed trade", Agra Europe, (15 April 2015).
- 35 China.gc.ca, Bilateral Relations.
- 36 Statistics Canada, "Immigrant languages in Canada", Census Program: 2011 Analytical Products.
- 37 Economic impact measures not only tuition on but accommodation and discretionary spending. Reported in Speech by Guy Saint-Jacques, Canadian Ambassador to China, to the Canada-China Business Council, (3 November 2015).
- 38 Eddy Lok and Li Na, "Canada's visa process affects Chinese tourists", China Daily USA, (3 May 2015).

largest source of tourists.³⁹ While the populations of the two countries are inextricably linked, the full benefit of economic synergies has not yet been realized.

Without a comprehensive China economic strategy, Canada will have only weak market opportunities for some of its most important industries. A China strategy helps Canada to diversify away from dependence on slow-growth economies such as the United States and European Union and to develop nascent industries where Canada has the potential to grow into a global leader, such as green technology.

China is Canada's top source of foreign students, one of the top three sources of immigrants and the fourth largest source of tourists. While the populations of the two countries are inextricably linked, the full benefit of economic synergies has not yet been realized.

The Policy Dimension: Cool Politics and Warm Economics

Canada's engagement with China over the past decade has been characterized by leads and lags, much of which may be attributed to the Harper government strategy of attempting to generate warm economics while maintaining cool politics.

Between 2009 and 2012, Canada's economic relationship with China grew on many fronts as the two countries explored the economic complementarities that might lead to a free trade agreement and sought to deepen investment linkages through a FIPA. However, China's aggressive investment in Canada made Canadians nervous. CNOOC's acquisition of Nexen raised uncomfortable questions about how much foreign ownership – and in particular Chinese ownership – Canadians were willing to accept on home soil.⁴⁰ Canada approved the sale, even as it implemented stiffer rules for SOEs. Evans identifies this as the turning point away from a productive period of engagement: "In 2012, the momentum was broken, as symbolized by Ottawa's decision to approve the sale of Nexen to a Chinese

state-owned enterprise but at the same time to put in place guidelines to limit future investments."41

Paul Evans notes that the Chinese were upset by the mixed signals they received over the investment decision and Cabinet's failure to ratify the FIPA for almost two years. Since then, economic interest has been expressed in small steps forward, but the full promise of a bilateral strategic partnership was never achieved. Meanwhile, Canadian public attention has been preoccupied by allegations of Chinese cyber hacking, expansion in the South China Sea, and the arrest of Canadian missionaries in China.

Major analysts of the Canada-China relationship such as Wendy Dobson, Paul Evans and David Mulroney, are critical, by varying degrees, of Canada's reluctance to engage politically with China even while seeking closer economic relations. Evans attributes it to Canadian assumptions that their perceptions of freedom, democracy, human rights, and rule of law are built on universal values "that are as good for China as they are for Canada." For the Harper government, engagement came to mean advancing a commercial agenda and a moral enterprise intended to affect China's internal social and political order. As

From the very first, Canada's engagement with the PRC was built on the belief that closer ties would help to ameliorate differences, build convergences and better integrate China into the community of nations. Recognition of China's Communist government through the One China Policy in 1970, support for China's inclusion in the World Trade Organization in 2001, the 2005 Strategic Partnership, and various agreements on tourism, financial information services, science and technology, air services, nuclear cooperation and the environment are just a few examples of overtures intended to make China seem less alien. And while such engagements by Canada and other G-7 allies have made China more familiar, they have not succeeded in transforming China into a compliant, Western-style democracy.

China is extending its global, economic, and military capacities to gain hegemonic status in Southeast Asia and to negotiate a new global balance of power with the United States. It is no longer a question of socializing China to behave like the West but recognizing that, in the absence of a global traffic cop, each government will, as

³⁹ Presentation by Department of Foreign Affairs, Trade and Development Canada (DFATD), Canadian School of Public Service, Ottawa, Ontario (February 2015).

⁴⁰ Frank Turner, Shuli Rodal, Christopher Murray, Michelle Lally, Peter Glossop, and Peter Franklyn, "New Rules for Foreign Investment by State-Owned Enterprises – Do They Strike the Right Balance?", (Osler, 9 December 2012).

⁴¹ Paul Evans, "Close Encounters: How best to deal with a rising China", Literary Review of Canada July-August 2015, (17 August 2015).

⁴² Evans, (2015).

⁴³ Evans, (2015), i.

Ian Bremmer and Nouriel Roubini put it, "work to build domestic security and prosperity to fit its own unique political, economic, geographic, cultural, and historical circumstances."44

Evans and Mulroney are in broad agreement that Canada should accept China as it is, not as Canadians wish it to be. Evans observes, "China is neither a friend nor an enemy, neither an ally or an adversary. But it can be a good partner." Mulroney argues that China is neither the sum of all fears nor the answer to all prayers. The question for Canada is whether to turn away from this global iconoclast or find new ways to engage – not to convert but to gain the knowledge necessary to effectively promote regional stability and to become more prosperous at the same time.

China's leaders freely admit that there is a certain amount of trial and error involved in their diplomatic relations with the world. China's outreach follows a broad general direction but not a predetermined path. It responds to signals from the outside and seeks convergence between its own unique practices and the norms of international institutions. The government of China might not know in advance how to reach the final objective, but it is confident in its eventual success. "China in many ways epitomised the gradual and pragmatic approach to reform. Its process has been described as 'crossing the river by feeling stones.""47

China will continue to make territorial claims in areas it considers to be in its natural sphere of influence. It will aggressively seek markets and resources it considers necessary for its economic wellbeing and it will continue to utilize mechanisms that challenge international norms to gain information and technological advantage.

While specific security recommendations are beyond the scope of this paper, it is clear that attempting to isolate economics from politics has not worked in the past. As Dobson and Evans argue, "Canada's future prosperity depends on more societal, commercial, and educational interaction with China" within a policy framework that addresses the tensions of the shifting balance of power in the Asian region.⁴⁸

Canadian Attitudes Towards China

Canadians' negative perceptions of China are fed by media accounts of unsafe products, unfair labour standards, and violations of cyber security and intellectual property rights. Meanwhile, the experiences of Canadian companies actually doing business in China refute much of the negativity and reveal a promising and profitable market.

The question for Canada is whether to turn away from this global iconoclast or find new ways to engage – not to convert but to gain the knowledge necessary to effectively promote regional stability and to become more prosperous at the same time.

For example, the Asia Pacific Foundation's 2014 survey of Canadian businesses operating in China found that perception and reality are misaligned on intellectual property rights (IPR) violations. More than 70 percent of Canadian companies in China report that they have <u>not</u> experienced any violations within the past five years.⁴⁹

Some 64 percent of firms operating in China report their business as profitable or very profitable and 83 percent of firms plan to expand their business.⁵⁰

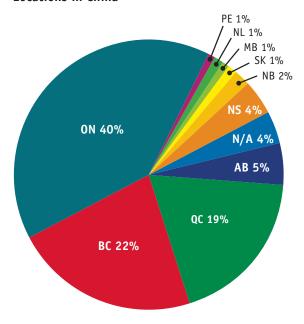
Brands are important. Fifty-two percent of business owners believe that having a recognized Canadian brand helps business development in China. But, perhaps the most important factor is staying power. More than 80 percent of businesses that have been in China for more than ten years rank their business as profitable.⁵¹ This need for staying power is also confirmed by the experiences of businesses from other countries.⁵²

According to research from the University of Toronto, 40 percent of Canadian company locations in China are from Ontario, 22 percent from BC and 19 percent from Quebec (see Figure 6 below). Note that the pie chart reflects the

- 44 Ian Bremmer and Nouriel Roubini, "A G-Zero World: The New Economic Club Will Produce Conflict, Not Cooperation", Foreign Affairs, (March/April 2011).
- 45 Evans, (2015).
- 46 Mulroney, (2015), 291.
- 47 François Godement, "China at the Crossroads", (European Council on Foreign Relations, April 2012).
- 48 Wendy Dobson and Paul Evans, "The Future of Canada's Relationship with China", (Institute for Research on Public Policy, 17 November 2015).
- 49 Eva Busza, Kenny Zhang, Nathan Allen, and Pauline Stern, "Canadian Businesses in China Survey 2014", (Asia Pacific Foundation of Canada, 9 September 2014), 3.
- 50 Busza et al, (2014), 2.
- 51 Busza et al, (2014), 2.
- 52 Author's interview with Sarah Kutulakos, Canada-China Business Council, (19 October 19 2015).

number of locations of Canadian companies, not individual companies. Nevertheless, the proportions are approximately the same, whether referring to locations or companies (see Table 2).

Figure 6: Provincial Origins of Canadian Company Locations in China



Source: Deanna Horton and Tianxing Li, Munk School of Global Affairs, December 2015.

Table 2: Provincial Origins of Canadian Companies and Locations in China

Province	Number of Companies	Number of Locations
ON	187	302
BC	103	139
PQ	89	149
AB	24	41
N/A**	18	20
NS	16	16
NB	11	13
SK	6	8
MB	5	5
NL	3	3
PE	2	2
Total	464	698

^{**} N/A refers to Canadian organizations without headquarters in Canada. Source: Deanna Horton and Tianxing Li, Munk School of Global Affairs, December 2015.

China is Not for the Timid or the Ill-prepared

Doing business with China is not without challenges. Among the problems reported by Canadian businesses, 64 percent complained about an unclear and inconsistent regulatory environment.

Differing or inconsistently applied regulatory standards will be a challenge for Canadian exporters, particularly in the food sector, underscoring the need for a comprehensive trade strategy that includes not just market access but firm commitments on regulatory cooperation. The Canada-China Business Council identifies a number of challenges facing Canadian exporters including shipping storage requirements for seafood, bans on certain food additives such as ractopamine in pork, labelling requirements imposed by local governments and sanitary and phytosanitary standards that are not always in line with international standards.

While business operations in emerging markets such as China can be highly profitable, entrepreneurs must be able to do what it takes to stay in the market long enough to profit. Goldfarb notes that businesses with a track-record of success, access to financing, and high levels of innovation are better able to penetrate fast-growing markets and generate much higher profit levels than could be achieved at home.⁵³

The lack of a strong business push to engage with China has helped to feed the Canadian government's policy ambivalence. As Derek Burney and Fen Hampson note, Canadians live in a "North American cocoon," lulled into complacency by proximity to the U.S. market.⁵⁴

Trade with the United States is easy but the opportunities for Canada are shrinking as the United States diversifies to more efficient suppliers from other parts of the world. Even China is now competing against Canada in the United States. This was starkly demonstrated by Bombardier's loss of a US\$566 million contract to build new subway cars for Boston to the China Railway Rolling Stock Corporation. 55

China is a consumption-based economy, energized by new players and new products but Canadian firms need a push to get involved. Canada's exports to China in 2014 amounted to just over \$14 for every member of the Chinese population while Canada's exports to the United States worked out to about \$1260 per American. ⁵⁶ Chinese demand for imports of pork has grown so large that Manitoba producers are sending hundreds of live animals by cargo plane between Winnipeq and Chengdu. ⁵⁷

- 53 Danielle Goldfarb and Sui Sui, "Not for Beginners: Should SMEs Go to Fast-Growth Markets?", Briefing, (Conference Board of Canada, 6 February 2014).
- 54 Derek H. Burney and Fen Osler Hampson, Brave New Canada: Meeting the Challenge of a Changing World, (Queen's University Press, 1 January 2014), 5.
- 55 Jad Mouawad, "Chinese Rail Firm Makes Inroads with U.S. Factory and Boston Transit Deal", New York Times, (3 September 2015).
- 56 Jason Kirby, "5 depressing facts about Canada's exports", Macleans, (11 May 2015).
- 57 CBC News, "Manitoba pigs fly to China on a cargo plane", CBC News: Manitoba, (10 July 2012).

An aggressive trade strategy with China requires not only government action but also changes to Canadian business culture. As Wendy Dobson notes, "Canada comes and goes but it does not stay." 58 Without a sustained Canadian presence, it will be impossible to build demand for Canada's iconic brands and services. Canadians must consider trade with China as an opportunity for the economy fifty years from now, an economy that may look very different from Canada's resource-intensive economy of today.

Trade with the United States is easy but the opportunities for Canada are shrinking as the United States diversifies to more efficient suppliers from other parts of the world. Even China is now competing against Canada in the United States.

Small Steps Forward

Incremental but important steps have been made between China and Canada. While not enough to embed a pattern of cooperation, they are sufficient to prove that formal arrangements yield rewards. For instance, in June 2015, China announced a market access deal for British Columbia blueberries that could be worth up to \$65 million. ⁵⁹ While this is excellent news for blueberry growers on Canada's west coast, the same cannot be said of other Canadian industries that still lack preferential access to this giant consumer market.

FIPA

The Canada and China Foreign Investment Protection and Promotion Agreement came into force in October 2014, offering both material and symbolic support for closer bilateral relations. The FIPA grants investors access to investor-state dispute settlement (ISDS), providing a level of security for investors who make large investments in other

countries, and ensuring legal recourse against discriminatory and arbitrary practices such as expropriation.⁶¹

The primary benefit of Canada's FIPA with China is to provide stronger protection for Canadian investors in China. International trade lawyer and former Canadian trade negotiator, Matthew Kronby, argues that the value of such agreements is to define improper behavior by governments in order to create a more stable and predictable investment environment. "The benefits are particularly valuable in countries like China where the rule of law is not assured." Kronby also notes that Canadian fears of a flood of arbitration claims from China as a result of the FIPA are unfounded. To date, China has launched only a handful of claims globally despite the ability to do so through various legal agreements. 63

Government officials who are aware of their liability are less likely to act capriciously and unfairly. Sarah Kutulakos, executive director of the Canada-China Business Council, notes that the very existence of the FIPA helps to rein in bad behavior by China's sub-national governments against Canadian investors. This restraint, she explains, is because the government in Beijing does not want to lose face defending questionable actions by a provincial or city government in an international arbitration.⁶⁴

Contrary to concerns voiced by some Canadians about China's acquisition of Canadian commodity assets, the FIPA does not in any way grant China preferential access to Canadian resources nor does it determine who can invest in Canada or in what sector. Chinese and all other global investors remain subject to all domestic rules governing proposed acquisitions, as set out in the *Investment Canada Act*.

RMB HUB

Another positive indication of Canadian interest in China is the establishment of a renminbi 65 trading hub in Toronto – the first ever in the Americas – on March 23, 2015.66 The trading hub allows businesses to convert Chinese RMB to Canadian dollars without having to first convert the funds into an intermediary currency (usually U.S. dollars). The Canadian Chamber of Commerce estimates the hub could

- 58 Dobson, (2011).
- 59 Agriculture and AgriFood Canada, "Harper Government secures access for fresh B.C. blueberries to China", News Release (Archived), (24 June 2015). See also BJ Siekierski and Kelsey Johnson, "Fast announces blueberry market access deal with China", iPolitics, (24 June 2015).
- 60 Department of Foreign Affairs, Trade and Development Canada, Agreement between the Government of Canada and the Government of the People's Republic of China for the Promotion and Reciprocal Protection of Investments.
- 61 In practical terms, the FIPA gives Canadian investors whose investments are negatively affected by Chinese government action recourse to legal remedies outside of the Chinese courts.
- 62 Matthew Kronby, "The Practical Benefits (and Limitations) of the Canada China FIPA", Canada China Business Forum, (November 2015), 17.
- 63 Kronby, (2015), 16.
- 64 Author's interview with Sarah Kutulakos, (19 October 2015).
- 65 China's currency is officially called the renminbi (RMB) but also referred to as the yuan.
- 66 John Shmuel, "Renminbi trading hub opens in Toronto", Financial Post, (23 March 2015).

boost Canada's exports to China by as much as \$32 billion over the next decade. 67

The RMB hub is an excellent example of what can be achieved through business and government collaboration and political leadership. The initiative had political momentum because its announcement coincided with Prime Minister Harper's 2014 visit to China, but the announcement represented the culmination of months of exchanges between Beijing, Ottawa, Vancouver and Toronto. Private sector interests such as the Toronto Financial Services Alliance, AdvantageBC, the Canada-China Business Council, and trade and finance officials recognized the opportunity that China was providing, and did the consultation, coordination and planning necessary to turn opportunity into action.

Faster and more secure RMB conversions allow Canadian exporters to save on exchange costs and the ability to pay in Chinese currency makes it easier for Chinese importers to buy from Canada. Since it is presently quite difficult to move currency in and out of China, the RMB hub is even more valuable. This may not be the case in a few years when China further liberalizes its financial system so Canadian businesses should be encouraged to make use of the RMB hub now.

Other Sources of Activism

The provinces have been a source of momentum when progress with China has stalled at the federal level. Provincial participation keeps federal efforts on task in areas of provincial authority, such as natural resources and services and regionally specific exports such as canola, pork, seafood, potash and coal. Provinces are active participants in trade missions – a 2014 Council of Federations mission to China included Ontario, Quebec and PEI – and many have their own trade-promotion offices in China.

Federally organized Team Canada visits are also useful because they help to coordinate and focus often-disparate business and government initiatives. (The Canada-China Business Council reports several instances of a number of Canadian "official" groups visiting the same area of China at the same time without any apparent knowledge of each other's presence, much to the surprise of the Chinese

hosts.) Team Canada missions provide a focal point for Canadian activities but they are not a substitute for the institutionalized structures of cooperation that provide predicable and transparent rules.

Canada's Presence in China



Source: Department of Foreign Affairs, Trade and Development Canada, "Our China Team."

Trajectory of China's Trade Policy and the Agreement with Australia

As China's economic clout grows, its trade and investment ties have extended around the world. 68 China is now a global exporter of capital, skilled workers, and services. These relationships have made the Chinese government more open to economic agreements with large and advanced economies. 69

China's WTO accession in 2001 demanded much in terms of domestic policy reform, liberalization and new transparency commitments. Consequently, even though China pursued a number of regional free trade agreements immediately after accession, its capacity to go deeper than its WTO commitments was limited. As Razeen Sally notes, China's post-Uruguay Round FTAs were "trade light", often motivated more by foreign policy than by commercial considerations.

- 67 Stacey Roy, "Doing More Business with China: Why Canada Needs a Renminbi Hub", Chamber Blog, (Canadian Chamber of Commerce, 20 October 2014).
- 68 Nargiza Salidjanova, "China's Trade Ambitions", Staff Research Report, (U.S.-China Economic and Security Review Commission, 28 May 2015).
- 69 Salidianova, (2015).
- 70 Gregory Chin, "Wolf at the Door: What Happened to the Predictions of Doom?", Looking back, looking forward: China and the World Trade Organization 10 years after accession, (Centre for International Governance Innovation, 19 May 2011).
- 71 Razeen Sally, "Chinese Trade Policy After (Almost) Ten Years in the WTO: A Post-Crisis Stocktake", ECIPE Occasional Papers, (European Centre for International Political Economy, February 2011).

The commitments offered to Australia in ChAFTA, however, are indicative of a change in China's ability to go well beyond the WTO in its new preferential trade agreements. While Australia has gained a temporary advantage by being one of the first countries to benefit from these deeper commitments, Canada can also capitalize on China's new openness. China does not have an FTA with any country in North America and, in the western hemisphere, it has only signed FTAs with Costa Rica and Chile (both agreements could be considered "trade-light"). There is strategic value to Canada being the first North American nation to sign an FTA with China.

The commitments offered to Australia in ChAFTA, however, are indicative of a change in China's ability to go well beyond the WTO in its new preferential trade agreements.

ChAFTA also provides a template for what Canada can achieve. Canada and Australia are similar economies in terms of size and development. The concessions Australia extracted from China are a benchmark to guide Canadian negotiators. By the same token, Australia is also a competitor to Canada in key sectors so Canada's overall competitiveness is hurt by its second-mover status. Nevertheless, when it comes to preferential access to the world's largest consumer market, being the second mover globally, 72 and the first mover in North America is an opportunity that Canada cannot afford to miss.

China is positioning itself as the cornerstone of the Asian market. One of China's main external initiatives has been the establishment of the Asian Infrastructure Investment Bank. The AIIB is a financial institution focused on infrastructure development in the Asia-Pacific region. Spearheaded by China, the AIIB is supported by 37 regional and 20 non-regional members. As of July 2015, 51 states had signed the Articles of Agreement to establish the bank. The AIIB is open to expanding both its regional and non-regional membership. Canada, Japan and the United States are the only major world economies not to seek membership, (Australia is a member of the AIIB). Not only

does Canada's absence from AIIB deny it the opportunity to help guide Chinese decision making on infrastructure investment, it denies Canada's infrastructure service providers the inside track on billions of dollars' worth of procurement in the engineering and construction industries.

Canada should reconsider its refusal to join the AIIB. It should also find ways to participate in other Chinese infrastructure activities such as the One Belt One Road Initiative (Silk Road Economic Belt) that is building trade and infrastructure linkages between China and Eurasia.

Canada's completion of the TPP negotiations in October 2015 is a positive step towards more productive engagement with Asia. It provides access to important Asian markets, particularly Japan. It situates Canada as a central participant in a coordinated and transparent trading arrangement. It helps set common rules and understandings to reduce transaction costs caused by regulatory barriers, and seeks to provide solutions to new challenges that emerging markets have brought to the global trading system. These include disciplines on the behavior of stateowned enterprises, provisions to guarantee cross-border data flows while protecting personal privacy, and measures to help mitigate the use of currency manipulation as trade protectionism. While these latter interventions are limited in the TPP and still untested, they are an important first step upon which to build more robust rules in the future.

China is not a part of the TPP but it has made no secret of following the negotiations carefully and adopting many of the new negotiating subjects in its Regional Cooperation Economic Partnership (RCEP) negotiations with the ASEAN states. Rather than a mechanism to isolate China, the TPP could encourage China to deepen and expand its liberalization and transparency commitments with a view to one day joining the TPP or formally linking the RCEP with the TPP.

The United States is moving ahead on a number of fronts to create closer economic ties with China. These include a bilateral investment treaty (BIT) that will help United States investors meet, and in some areas exceed, the protections that Canadian investors have through the FIPA. The U.S. and China are also working together on bilateral initiatives in the areas of technology and subfederal procurement.

Because of the integration between the United States and Canada, Canada derives secondary benefits from any

⁷² Some may rank Canada as third-mover or even lower since China also has relatively recent free trade agreements with Singapore (2008), New Zealand (2008) and South Korea (2015).

⁷³ The Asia Infrastructure Investment Bank, "Fifty Countries Sign the Articles of Agreement for the Asian Infrastructure Investment Bank", The Multilateral Interim Secretariat, (29 June 2015).

⁷⁴ The U.S. agreement will include protections during the pre-establishment phase that the Canadian FIPA does not.

agreement between China and the United States But, doing a deal with China first would mean that Canada would have a longer period to become accustomed to China trade norms and would be able to tailor an agreement to the specific characteristics of the Canadian economy, similar to the advantages Canada generated by negotiating a free trade agreement with the European Union ahead of the United States.

The China-Australia Free Trade Agreement: Results and Lessons for Canada

While Canada has been delaying on deeper trade with China, Australia signed an FTA in June 2015 after almost 10 years of negotiations. ChAFTA is the most comprehensive FTA China has ever signed⁷⁵ and will be worth an estimated AU\$18 billion to the Australian economy over the next decade.⁷⁶ While Australia is primed to take advantage of its first-mover status, Canada needs to make sure that it is next in line.

CHAFTA HIGHLIGHTS

ChAFTA is the first truly comprehensive trade deal China has signed with a developed country⁷⁷ and contains "best-ever" Chinese commitments in a number of sectors. Australia already has a more robust trading relationship with China than does Canada. Total two-way trade between Australia and China was estimated at AU\$150 billion in 2013⁷⁸ while Canada-China two-way trade was pegged at only CA\$73 billion the same year.⁷⁹

One of ChAFTA's unusual elements is the services chapter in which Australia uses a NAFTA-style negative-list approach while China uses a a GATS-style positive list. Negative-list approaches identify only what is excluded from the agreement while a positive list itemizes everything that is included. Positive-list agreements tend to include fewer trading areas and do not deepen trade as much as negative-list agreements. So, in the services deal struck between China and Australia, the latter provided more inclusive liberalization. Nevertheless, despite retaining the positive list, China opened up more services sectors to Australia than it has in the past.

AGRICULTURE

Once it is fully implemented (11 years after entry into force), ChAFTA will eliminate 95 percent of all tariffs. All tariffs on Australian wine, meat and seafood, currently between 10 and 25 percent, will be eliminated within 4 years.⁸¹ Tariffs on barley and sorghum will be eliminated on entry into force. (Canadian barley, meanwhile, will continue to face a 3 percent tariff in China.)

Market access for beef is quota-limited: 170,000 tonnes for the first 4 years, gradually increasing to a little over 200,000 tonnes after 10 years.⁸² There are no restrictions on market access for pork or seafood. Australia will also benefit from an exclusive duty-free quota on wool.

Certain agricultural sectors such as canola oil and vegetable oils are excluded from ChAFTA because they are designated "significantly sensitive staples" by China. Rice and sugar are also excluded.

NATURAL RESOURCES

Upon full implementation of the agreement, 99 percent of Australia's resources, energy and manufacturing exports will enter China duty-free. This includes tariffs of 3 percent on coking coal to be removed on entry into force and 6 percent on thermal coal to be eliminated after two years. Tariffs up to 10 percent will be eliminated for refined copper and alloys, aluminum oxide, zinc, aluminum, nickel and titanium dioxide, many on entry into force. Tariffs of up to 10 percent on pharmaceuticals, including vitamins and health products, will be eliminated either immediately or within four years.

SERVICES

China has gone beyond its GATS commitments in a number of areas but many fall short of full liberalization. For example, China has agreed to allow wholly owned Australian hospitals, but only in four provinces and three cities. However, Australian service suppliers will be able to establish for-profit aged care institutions throughout China. In tourism, Australian services suppliers will be able to construct, renovate and operate wholly Australian-owned hotels and restaurants in China.

- 75 Details of the China-Australia Free Trade Agreement (ChAFTA), especially those potentially affecting Canada's trade with China, will be discussed throughout this report.
- 76 Department of Foreign Affairs and Trade Australia, "China-Australia Free Trade Agreement A Snapshot", Trade Agreements: Fact Sheets, (2015).
- 77 China has a Free Trade Agreement with New Zealand, however, the China-Australia Free Trade Agreement (ChAFTA) is considered to be much more comprehensive.
- 78 Minister for Trade and Investment, "Australia's exports to China exceed \$100 billion in 2013", Media release, (Australia Trade Ministry, 21 May 2014).
- 79 Industry Canada, Trade Data Online.
- 80 For more information, see Jeffrey Wilson, "China-Australia trade deal a compromised victory", Opinion, (Australia Broadcasting Corporation, 18 June 2015).
- 81 Free Trade Agreement between the Government of Australia and the Government of the People's Republic of China [ChAFTA].
- 82 ChAFTA.

China has committed to allow Australian companies to provide manufacturing services. ChAFTA also allows Australian suppliers to provide technical consulting and field services in coal bed methane and shale gas extraction. China has guaranteed access for consulting related to oil and gas resources (in cooperation with Chinese partners).

Labour mobility also makes significant strides in ChAFTA. New Investment Facilitation Arrangements (IFAs) will operate under the framework of the Australian visa system. These will allow certain Chinese-owned companies that invest in Australian infrastructure projects above AU\$150 million to negotiate labour market access flexibilities.⁸³

In architecture and urban planning, Australian firms will be allowed to obtain more expansive business licenses to undertake higher-value projects in China.

Both sides have committed to expand their education services relationship. Australia and China signed an MOU aimed at improving recognition of qualifications and promoting exchange opportunities. Although the Australian government is making much of the commitments in ChAFTA on education, the only firm Chinese commitment is the listing of 77 Australian providers on the Chinese Ministry of Education website. According to Australian government sources, 88 percent of Chinese students studying in Australia in 2013 chose to study at institutions listed on the website.⁸⁴ China has agreed to ongoing discussions about adding new Australian schools to the site.

FINANCIAL SERVICES

Australian banks are well positioned as a result of ChAFTA to benefit from new market opportunities. China has committed to deliver improved access to Australian financial service providers in the banking, insurance, funds management, securities, securitization and futures sectors. ChAFTA also designates an official RMB clearing bank in Sydney allowing trading of Chinese currency in Australia. The allocation of an RMB 50 billion quota will allow Australian-domiciled fund managers to purchase equities and bonds directly from China's mainland securities exchanges in Shanghai and Shenzhen. (These commitments are nearly identical to what Canada negotiated through the RMB hub.)

Australian banks will enjoy much greater access to the Chinese market. China has agreed to reduce the waiting period for Australian banks to engage in RMB-denominated business from three years to one year. China will remove the two-year profit-making requirement as a precondition to providing local currency services. Australian bank subsidiaries in China are the only foreign bank subsidiaries to enjoy an FTA commitment guaranteeing their eligibility to engage in the credit asset securitization business.

... while Canada has a few large financial services companies with an established track record in China, the benefits that Australia is getting through the ChAFTA are in line with what Canada needs in order to build the competitiveness of its incumbent firms and bring new firms into the market.

For the insurance sector, China will allow Australian insurance providers access to China's statutory third-party liability motor vehicle insurance market, without local establishment or equity restrictions.⁸⁵

For the first time in an FTA, China has agreed to allow Australian financial service providers to establish joint venture futures companies with up to 49 percent Australian ownership and extend national treatment to Australian financial institutions for approved securitization business in China. Australian securities firms in China will benefit from new commitments, raising foreign equity limits to 49 percent (above China's WTO commitment of 33 percent) for participation in underwriting domestic 'A' and 'B' shares as well as 'H' shares (listed in Hong Kong), and guaranteeing the ability to conduct domestic securities funds management business.⁸⁶

It is important to note that while Canada has a few large financial services companies with an established track record in China, the benefits that Australia is getting through the ChAFTA are in line with what Canada needs in order to build the competitiveness of its incumbent firms and bring new firms into the market.⁸⁷

⁸³ Paul Schroder and Stuart Fuller, "ChAFTA 2014: The winners, the thresholds and the opportunities", News & Insights: Analysis of China Australia FTA, (King & Wood Mallesons, 20 November 2014).

⁸⁴ Department of Foreign Affairs and Trade Australia, "Fact Sheet: Trade in Services", China-Australia Free Trade Agreement: FTA Information and factsheets, (26 August 2015).

⁸⁵ ChAFTA.

⁸⁶ ChAFTA.

⁸⁷ Author's interview with Sarah Kutulakos, Canada-China Business Council, October 19, 2015.

FOREIGN DIRECT INVESTMENT (FDI)

Australia has also made significant FDI concessions, raising the screening thresholds for private Chinese investments in non-sensitive sectors to AU\$1,094 million from AU\$252 million.⁸⁸ This is on par with thresholds for Chinese private investment in Japan, South Korea, New Zealand, and the United States. However, all investments must originate from China to qualify for the higher threshold, and not come from offshore accounts. Foreign investment in residential real estate is excluded from ChAFTA.

STATE-OWNED ENTERPRISES (SOES)

ChAFTA does not eliminate mechanisms already put in place by the Government of Australia to review investment by Chinese SOEs. Although Australia has liberalized the screening threshold at which private Chinese investments in non-sensitive sectors are considered by the Foreign Investment Review Board (FIRB), 89 Australia retains the right to screen Chinese investments at lower thresholds for agricultural land, agribusiness, and sensitive sectors. Furthermore, all investment by Chinese SOEs will be subject to review, regardless of transaction size. The FIRB will often consider factors such as whether investors operate at arm's length and on a commercial basis when it applies the national interest test. In Australia, there is no real definition of what is necessary to pass the national interest test, and the FIRB does not need to disclose how it arrives at a particular conclusion.90

In Canada, SOE investment rules are fairly similar to Australia. Under the *Investment Canada Act*, all SOEs must meet the net-benefit test. An SOE is defined as an enterprise that is owned, controlled or influenced, directly or indirectly by a foreign government. 91 When assessing whether such acquisitions are of net benefit to Canada, the Minister will examine whether the SOE adheres to Canadian standards of corporate governance including commitments to transparency and disclosure, independent members of the board of directors, independent audit committees and equitable treatment of shareholders. The Minister will assess the effect of the investment on the level and nature of economic activity in Canada, including the effect on employment, production and capital levels in Canada. Like Australia, Canada has a fairly opaque process of foreign investment review.92

SHORTCOMINGS AND UNCERTAINTIES

While Australia's agreement with China created a great deal of new market access, Australian negotiators were unable to generate Chinese concessions in sugar, rice, cotton, wheat, maize, or canola. While Australia obtained a market access quota for its important wool industry, it was not able to negotiate reduced tariffs for wool. Milk powder and beef are also subject to quota limits under special safeguards.

Although investor-state dispute settlement is becoming more widespread in trade and investment agreements, the right of Chinese firms to sue Australian governments for policy changes that adversely affect their interests leaves Australians wary. Another provision that could attract public criticism is the right of Chinese investors who invest over AU\$150 million to bring in temporary migrant workers to Australia without local labour market testing. Australia retains the right to screen Chinese investment but the threshold has quadrupled to just over AU\$1 billion. Chinese investment is excluded from sectors deemed sensitive by Australia such as agriculture, media, telecoms and defence.

B8 Department of Foreign Affairs and Trade Australia, "China-Australia Free Trade Agreement Fact Sheet: Investment", China-Australia Free Trade Agreement: FTA Information and factsheets, (26 August 2015).

⁸⁹ Department of Foreign Affairs and Trade Australia, "China-Australia Free Trade Agreement Fact Sheet: Investment", China-Australia Free Trade Agreement: FTA Information and factsheets, (26 August 2015).

⁹⁰ Andrew Lumsden, "The "National Interest Test" and Australian Foreign Investment Laws", University of New South Wales Australia, (15 July 2015).

⁹¹ Investment Canada Act.

⁹² Investment Canada Act.

Figure 7: ChAFTA at-a-glance93

Benefits to Australia

Manufactured Goods and Pharmaceuticals

- Manufactured products, such as electronics and appliances: phase out of 5 percent tariff on Chinese products (lowering costs for Australian consumers) and phase out of 3-14 percent tariff on Australian products.
- Pharmaceuticals, including vitamins and health products: elimination of tariffs up to 10 percent, either immediately on entry into force or within 4 years.

Agriculture

- **Dairy:** tariffs up to 20 percent eliminated within 4 to 11 years.
- Beef: tariffs of 12 to 25 percent eliminated over 9 years.
- Wine: tariffs of 14 to 20 percent eliminated over 4 years.
- Wool: a new Australia-only duty free quota, in addition to continued access to China's WTO quota.
- Sheep, pork, live animals, hides, skins and leather, horticulture, and seafood: phased elimination of tariffs of up to 30 percent.
- Processed foods such as canned fruit, orange juice, and natural honey: tariff reductions or elimination.

Resources, Energy and Manufacturing

- Coal, aluminum and gemstones: phase out or elimination of 3 10 percent tariffs.
- Iron ore, gold, crude petroleum oils and liquefied natural gas (LNG): ChAFTA locks in existing zero tariffs.
- **Coking coal:** tariffs of 3 percent eliminated on entry into force.
- Thermal coal: tariffs of 6 percent eliminated over 2 years.
- Refined copper and alloys (unwrought), aluminium oxide (alumina), unwrought zinc, unwrought aluminium, unwrought nickel and titanium dioxide: tariffs of up to 10 percent eliminated, many on entry into force.

Services

- **Legal services:** Guaranteed market access for Australian law firms to establish commercial associations with Chinese law firms in the Shanghai Free Trade Zone (SFTZ).
- Education services: Within one year of entry into force, China will list on the Ministry of Education website 77 Australian private higher education institutions.
- Telecommunications services: Guaranteed market access for Australian companies investing in specified value-added telecommunications services in the Shanghai Free Trade Zone (SFTZ).
- Financial services: China has committed to deliver new or improved market access to Australian financial services providers in the banking, insurance, funds management, securities, securitization, and futures sectors.
- Tourism and travel-related services: China has guaranteed that Australian services suppliers will be able to construct, renovate and operate wholly Australian-owned hotels and restaurants in China.
- Health and aged care services: China will permit
 Australian service suppliers to establish profit
 making aged care institutions throughout China,
 and wholly Australian-owned hospitals in certain
 provinces.
- Agriculture, forestry, hunting and fishing services: Australian businesses will be allowed to own a majority share in joint ventures providing these services in in China.

Investment

- **Investment review:** Australia's Foreign Investment Review Board will continue to screen all investment by Chinese state-owned enterprises.
- Investor-state dispute settlement: Australian firms will have some rights to sue Chinese governments for policy changes that adversely affect their interests.
- **Joint ventures:** Improved access to partnerships with Chinese firms for legal and financial services in China, but 49 percent Australian ownership limit on financial services joint-ventures.

[&]quot;List compiled from Department of Foreign Affairs and Trade Australia, "China-Australia Free Trade Agreement Outcomes at a glance", China-Australia Free Trade Agreement: FTA Information and factsheets, (26 August 2015) and ABC News, "China-Australia free trade agreement: Pros and Cons", (Australia Broadcasting Corporation, 20 October 2015)."

Implications and Opportunities for Canada

ChAFTA contains a number of benefits and opportunities for Australian sectors that compete with Canada. Direct competitors include meat, wine, seafood, resource products, (especially coal), manufactured goods, education, healthcare and tourism.⁹⁴

In the short term, this means that Australian companies will have a competitive advantage over Canadian firms until Canada achieves similar market access commitments. There is, however, some advantage to the fact that Australia has negotiated a deal with China before Canada. While ChAFTA may have taken the Australians ten years to negotiate, Canada may benefit from a speedier process because of the principles and practices that agreement put in place.

Now that Australia has made significant strides to open China to trade liberalization with the West, Canada may be able to meet or exceed the benefits of the Australia deal. A possible silver lining is China's exclusion from the ChAFTA of wood pulp and canola. These exclusions could preserve market access for two of Canada's most important exports, if China decides to open these sectors later.

GOODS MARKET ACCESS

Canada competes directly with Australia in the beef and pork sectors where Canada faces tariffs of between 14 and 20 percent. Gradual removal of tariffs under ChAFTA provides a clear advantage to the Australian industry. But there are opportunities for Canada as well, especially when it comes to seafood.

Canadian seafood exports to China increased by 16.2 percent between 2012 and 2013. Overall, China is Canada's second most important destination for fish and seafood exports and it was Canada's third largest export source in 2013, accounting for nearly 8 percent of all shipments. Canada is the sixth largest exporter of seafood to China, well ahead of Australia, which is not even in the top ten.

Sugar, rice, cotton and wheat are excluded from ChAFTA. Sugar and wheat are important sectors for Canada but China has designated them as "sensitive sectors." ⁹⁷

A possible silver lining is China's exclusion from the ChAFTA of wood pulp and canola. These exclusions could preserve market access for two of Canada's most important exports, if China decides to open these sectors later.

Wood and paper products were also excluded from ChAFTA because they are "sensitive to China's economy or culture." Canada is currently challenging China at the WTO in response to duties on Canadian wood pulp. Its willingness to face a WTO challenge underscores China's commitment to protect the domestic industry and it is unlikely to give away much in an FTA. This is a significant challenge for Canada since pulp and paper exports to China are currently estimated at \$2.7 billion.

A Canada-China agreement might put greater pressure on Canada to continue to open Canada's protected dairy sector – a domestic reform process accelerated by the CETA and TPP negotiations. Even though China is not a dairy exporter and will not be pressuring Canada to lower tariffs on Chinese dairy products, one of the preconditions to maintaining supply management is that Canada not export most dairy products. ¹⁰¹ China, meanwhile, has a large and growing demand for dairy products. ¹⁰² As long as Canadian producers are shackled to supply management, they will be unable to tap into this valuable export market.

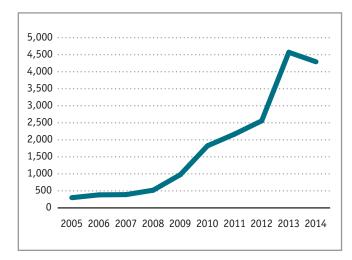
Some Canadian dairy companies are already banking on the value of trade with China. In March 2014, Montrealbased Saputo Inc. bought Australia's Everyday Cheese for \$134 million.¹⁰³ This gives Saputo an increased presence in the Australian market and it is likely they will prosper

- 94 Kerry Sun, "China-Australia Free Trade Agreement: Implications for Canada", (China Institute, University of Alberta, March 2015).
- 95 Agriculture and AgriFood Canada, "Inside China The Fish and Seafood Trade", Global Analysis Report, (Market Access Secretariat, (November 2014).
- 96 Agriculture and AgriFood Canada, (2014).
- 97 Kerry Sun, "China-Australia Free Trade Agreement: Implications for Canada", (China Institute: University of Alberta, March 2015).
- 98 Sun, (2015).
- 99 World Trade Organization, "China Anti-Dumping Measures on Imports of Cellulose Pulp from Canada", Dispute Settlement: Dispute DS483, (4 May 2015).
- 100 Natural Resources Canada, Forest products and applications.
- 101 Kamal Karunagoda, Douglas Hedley, and Al Mussell, "Canadian Dairy Exports: The Knowns, Unknowns, and Uncertainties", Agri-Food Economic Systems, (June 2015).
- 102 Tim Lee, "China's growing thirst for dairy heralds golden era for Australian farmers, analysts say", ABC News, (June 13, 2015).
- 103 Kalyan Kumar, "Canada's Saputo to Buy Australian Cheese Firm LDD", International Business Times, (4 March 2015).

from the dairy concessions made in ChAFTA. Evidence of China's growing demand for dairy can be seen in the sharp rise in dairy shipments from New Zealand to China (see Figure 8 below).

Figure 8: Dairy Products, New Zealand Exports to China, 2005-2014

(Millions of NZ\$)



Source: Statistics New Zealand, Table 7311.

Other sectors may also find incredible opportunities with increased trade with China. Unlike Australia, Canada has a well-established aerospace industry. China is building and improving airports all over the country. To meet demand and move people from city to city China requires an expanded fleet of aircraft, especially regional aircraft. Aircraft manufacturers have predicted that China will require an additional 5,300 aircraft over the next 20 years. Of Canadian companies such as Bombardier are well positioned to take advantage of such an opportunity, especially for the C-series regional aircraft.

China's aviation boom also requires a significant increase in trained personnel. Canada's CAE is well placed to provide pilot training to the thousands of new pilots China is estimated to require and CAE has a number of training programs already in place.

SERVICES

China's infrastructure development is key for Canadian service providers, especially in engineering and construction. China is building at an exceptional rate and has a number of massive undertakings requiring a level of skill and knowledge that must be imported. For example, China's National Development and Reform Commission (NDRC) has approved plans for the construction of the country's first rail links to Laos and Myanmar. The Dali-Ruili railway in Yunnan province is already under construction and is set to run 335 kms over rugged terrain, 75 percent of which is slated to be bridges and tunnels.¹⁰⁵ The line includes the 30 km long Gaoligong Mountain Rail Tunnel, the longest of its kind in Asia. Projects of this sort provide incredible opportunities for Canadian companies from construction to engineering and consulting services.

As China continues to build its rail network, it will need to purchase railcars to service regional routes. An FTA with China would help place Canadian companies on an even footing with Chinese companies to build railways and railcars.

To keep up with Chinese urbanization, China requires inter-city rail links as well as light rail for inner city transportation (a fairly untapped market). Bombardier is currently an important rail equipment supplier in China with a number of joint-ventures in operation. Foreign suppliers continue to have difficulties accessing China's government procurement market. A focus on procurement liberalization should be a major element of Canada's trade strategy with China.

The transportation sector is supported by services, including financial services, which Australia has managed to negotiate access for. Similar access for Canada's financial services sector would be one of the largest beneficiaries in an FTA with China. The ability to finance and insure some of the large infrastructure projects in China would be a welcome development for many Canadian institutions looking to expand their market share in China.

Some of the concessions that Australia has received in financial services simply brings them up to the level where Canadian companies are already operating. Companies such as Manulife benefit from a long-standing relationship doing business in China and are able to own more than 49 percent interest in a joint venture (JV) due to grandfathering arrangements. ¹⁰⁶ China is slowly relaxing their JV ownership requirements on pension and investment managers. But, Australian financial institutions have also been granted new access that Canadian banking and insurance companies, both incumbents and potential new entrants, could benefit from.

¹⁰⁴ Airbus, "China needs over 5,300 new aircraft in the next 20 years", (10 December 2014).

¹⁰⁵ People's Daily Online, "The Silk Road – From Past to the Future", (11 March 2014).

¹⁰⁶ Manulife, "Manulife in Mainland China", Fact Sheet, (August 2015).

Chinese concessions in extractive sector services are an important gain for Australia but they also create opportunities for Canada. Having the same access as Australia to the Chinese market would permit Canadian consultants in oil and gas to get a foothold in this most important Asian market. Given China's demonstrated interest in Canadian natural resources, Canada has leverage to obtain even better commitments in the energy services sector.

China is Canada's largest export market for education services, valued at over \$1.8 billion. 107 Considering the limited commitments in ChAFTA regarding education, Canada has an opportunity to promote its institutions as a destination for Chinese students. It is unlikely that Canada needs an FTA to get a similar commitment to Australia's, (i.e. listing approved institutions on a government website) so Canada should be lobbying to achieve parity with Australia as soon as possible. However, an FTA could provide Canadian education providers with even more substantive access than Australia enjoys.

For Canada, a free trade agreement with China would result in about \$7.8 billion in increased GDP by 2030 in value terms, a boost of about 0.14 percent in real terms... Canada's overall exports to China are projected to grow by \$7.7 billion annually.

INVESTMENT

Canada ranks 36 out of 43 in OECD surveys of regulatory restrictiveness perceptions by investors. 108 Canada's restrictions on Chinese SOEs are reportedly creating a chilling effect on Chinese investment in Canada. 109 The final ChAFTA deal maintains similar restrictions on investment by SOEs in Australia as Canada currently holds. Canada may consider taking a more liberal approach to

its SOE rules in order to allow for greater levels of SOE investment under controlled conditions, especially if loosening restrictions helps Canada gain access to sectors that were formerly closed.

DISPUTE SETTLEMENT

ChAFTA contains an Investor-State Dispute Settlement mechanism, but carve outs including the right to regulate in the public interest remain as a safeguard. This is very similar to what currently exists in the Canada-China FIPA.

Economic Analysis of a Prospective Canada-China FTA (CCFTA)

While there has been no quantitative assessment of a Canada-China FTA to date, assessments of China's actual and prospective FTAs with other trading partners indicate that the gains are large for most small and medium trading countries. ¹¹¹ China is an appealing trading partner because China is a large economy and has relatively high tariffs and a comparatively restrictive domestic policy regime for services and investment. Thus its liberalization agreements could offer substantive benefits to countries like Canada whose economies are already liberalized and in conformity with global trade norms.

To analyse the impact of a potential Canada-China FTA on tariff rates for goods, we employ an adapted version of the GTAP¹¹² computable general equilibrium modelling framework, using the results of China-Australia Free Trade Agreement in 33 sectors to estimate the likely outcome for an agreement with Canada (see Tables A, B, and C in Annex 1). Not only is ChAFTA the most recent agreement that China has negotiated, Australia is an economy very similar in size and composition to Canada's. Services outcomes of ChAFTA are evaluated against the OECD's Services Trade Restrictiveness Index. The GTAP-FDI model used for the analysis allows us to identify potential investment impacts. 113 Conservative estimates are employed throughout the analysis, thus the results may understate the impacts by as much as 50 percent. What analytical models will not capture are the benefits that are difficult to quantify such as goodwill, technology transfer, and increased mutual awareness. 114

¹⁰⁷ Roslyn Kunin & Associates, Inc., "Economic Impact of International Education in Canada -- An Update", Department of Foreign Affairs and International Trade Canada, (May 2012).

¹⁰⁸ Organisation for Economic Co-operation and Development, FDI Regulatory Restrictiveness Index.

¹⁰⁹ Claudia Cattaneo, "Why China's mood is souring on Canada's oil patch", Financial Post, (27 July 2014).

¹¹⁰ Schroder and Fuller, (2014).

¹¹¹ Centre for International Economics, "Estimating the impact of an Australia-China trade and investment agreement: 2008 economic modelling update", (Sydney, November 2008).

¹¹² Purdue University, Global Trade Analysis Project (GTAP).

¹¹³ A full description of methodology is found in the quantitative analytic annex prepared by Dan Ciuriak that accompanies this report.

¹¹⁴ Peter B. Dixon, "The Australia-China Free Trade Agreement: Some Modelling Issues", Journal of Industrial Relations vol. 49 no. 5, (November 2007).

RESULTS

For Canada, a free trade agreement with China would result in about \$7.8 billion in increased GDP by 2030 in value terms (taking into account both quantity and price changes), a boost of about 0.14 percent in real terms (see Table A). The comparable gains for China are about \$5.6 billion or about 0.02 percent over the same period – comparable to Canada in absolute terms, but much smaller in relative terms given the difference in economic size of the two parties (see Table D).

As a result of Canada's preferential trading status with China, the agreement would divert trade away from other countries. The United States will be hardest hit. A CCFTA would cost the United States approximately \$2.7 billion in GDP by 2030 (see Table A). However, another way of looking at trade diversion losses for the United States are as a mechanism to reduce Canada's dependence on U.S. markets and a way to share the preferences accorded to the United States under NAFTA.

Economic gains are measured not just in new export sales opportunities but also in lower-priced imports for consumers and as inputs for manufacturing. The combined effect results in an estimated increase of \$5.7 billion to Canadian household income by 2030 (see Table C). The economic activity will result in greater FDI in Canada: the increase in the foreign-owned capital stock in Canada would amount to 0.11 percent or \$982 million in 2030.

SECTORAL EFFECTS

By 2030, Canada's overall exports to China are projected to grow by \$7.7 billion annually and total shipments (which includes domestic sales as well as exports to third parties) by \$10.4 billion.¹¹⁵ At the sectoral level, we estimate that automotive exports to China will increase by more than \$1.4 billion annually, chemicals/rubber/plastics by some \$688 million, machinery and equipment by \$584 million, and approximately \$1.7 billion more per year in exports of oil seeds and vegetable oil (see Table B).

Turning to the import market impacts for Canada, total imports from China would rise by \$7.4 billion. However, taking into account the trade diversion implied by the preferential nature of the CCFTA, the total import expansion is on the order of \$5.08 billion. In other words, about \$2.68 billion of the additional imports from China will result from Canadian importers switching to Chinese suppliers given the improved market access the latter would enjoy under the CCFTA.

OTHER EFFECTS

Preferential rules of origin (ROOs) increase the administrative cost of trade transactions, reducing the gains that could be made without such costs (e.g. the multilateral WTO regime is not segmented by regional preferences). Since willingness and ability to comply with origin rules in order to utilize maximum trade benefits varies from agreement to agreement and business to business, it is difficult to say exactly how business would respond to the CCFTA, not to mention how vigorously the authorities on both sides would enforce the rules. The costs of using preferences in an Asia Pacific trade context are likely to be higher, and therefore preference utilization lower, than in a NAFTA context, simply because of the additional logistical steps, including for example potential trans-shipment of Canada-China trade through Hong Kong or U.S. ports.

As a general guideline, primary products that are easily traded in bulk and do not require complex documentation, such as agri-foods, would have a rate of preference utilization of around 100 percent while more sophisticated industrial products would have a utilization rate of around 60 percent. (In other words, the more complicated the compliance documentation, the less likely that business will make use of them.)

Without a preferential trade agreement, traders default to the most favored nation (MFN) rates agreed to under the WTO. China's average applied MFN rate in 2013 was 9.4 percent, and Canada's 2014 rate was 6 percent. Even with preference utilization of, say, 60 to 80 percent, Canadian exporters still stand to make substantial gains in a bilateral deal with China.

Such trade gains will help to drive productive activity in Canada. The GDP gains of \$7.8 billion are achieved by reallocating capital and labour across sectors in response to the changed market incentives as well as by stimulating additional capital investment (part of which flows in from abroad in the form of increased FDI).

Employment is also expected to increase as a result of increased demand and the additional economic activity stimulated by the CCFTA, which should generate higher wages.

In our simulations, the capital stock and labour inputs both increase by about 0.1 percent. This amounts to about 25,000 additional jobs in Canada across all skill levels.

Shipments are all sales by domestic producers, including in the domestic market, to China and to third parties. Shipments include the value of inputs from other sectors, whereas the GDP accounts net out the value of intermediate inputs.

The expansion of economic activity generates increases in wages (0.14 percent for unskilled labour and 0.12 percent for skilled labour) and returns to capital (about 0.15 percent). As the smaller partner, the impact on Canadian wages and investment is greater than the impact on China's, resulting in a fairly strong increase of Canadian export prices relative to import prices (i.e., an improved "terms of trade"). From an economic welfare¹¹⁶ perspective, Canada achieves part of the gains from the CCFTA in the form of more economic activity and part of it in the form of higher returns to labour and capital.

The Path Forward

Australia has shown that a meaningful trade deal with China can be negotiated. Because of this more aggressive trade strategy, Australian companies will now have an advantage in almost every area in which they compete with Canada (natural resources, agriculture, and financial services). For Canada, there are opportunities in key sectors and from the overall trade facilitation and transparency benefits of an agreement as a whole.

Canada has a unique and time-limited opportunity to pursue liberalized trade and market access with China. The signing of ChAFTA may inspire other countries, such as the United States, to move ahead with an agreement. Canada needs to re-focus its China strategy on trade opportunities. As a relatively small market, Canada must be nimble, moving ahead of larger competitors to gain preferential access, as was accomplished with the CETA, completed prior to the U.S. TTIP.¹¹⁷

As Dobson argues, in the short-term, an FTA with China may help close Canada's trade deficit by selling more natural resources. In the long-term, the objective should be to diversify bilateral trade, with Canada exporting more knowledge-based goods that China cannot produce and by building Canadian advantages in industries such as transportation and infrastructure. An FTA should not focus on the economy of Canada today, but rather what we hope it will look like in 50 years.

A future-oriented policy means that industries that are not core to the Canadian economy today need to be considered

for their future growth potential. Clean technology is perhaps the best example. While Chinese cities suffer from stifling levels of pollution, traffic jams, and the need for energy, Canadian know-how in this industry can create benefits for years to come. In 2012, the revenues from the Canadian clean technology industry amounted to \$11.3 billion.¹¹⁹ At the current growth rate it is expected that this industry will be worth \$28 billion by 2022.¹²⁰

The Chinese government has taken steps towards promoting environmental protection by enacting a series of laws to increase the accountability of polluters and increasing public disclosure. ¹²¹ As part of its new legal framework, China has created incentives for clean technology, providing tax breaks and fiscal assistance to encourage reduction of emissions. ¹²² While relying on exports of natural resources is good trade strategy for Canada in the short term, green technology exports will help Canada make up lost ground in China and build capacity to become a global clean technology leader.

Conclusions

The first priority of a Canada-China economic strategy is to re-invigorate the commitment articulated in the 2012 *Complementarities* report for a Canada-China free trade agreement. Not only will an agreement give Canada the market access advantages it desperately needs, it will also provide a rules-based framework to help offset asymmetrical power dynamics resulting from China's size. In commercial relations between large countries and smaller ones, smaller countries like Canada always benefit from enhanced rules as a substitute for economic weight.

As Canada's economy faces slowdowns due to declining energy prices and slow-growth trading partners, it must look further afield for stimulus. Chinese officials have stated that they are open to negotiate with Canada. New leadership promises to reinvigorate Canada's international relationships on all fronts. For Canada, there is no better time to begin crafting an economic engagement strategy that will serve Canadian interests for the next several decades.

- 116 Economic welfare is expressed as units of household income.
- 117 CETA: EU-Canada Comprehensive Economic and Trade Agreement. TTIP: EU-US Transatlantic Trade and Investment Partnership.
- 118 Dobson, (2011), 17.
- 119 Analytica Advisors Inc., (2014).
- 120 Analytica Advisors Inc., (2014).
- 121 Robert Falk and Jasmine Wee, "China's New Environmental Protection Law", Client Alert (Morrison & Foerster LLP, 30 September 2014).
- 122 Falk and Wee, (2014).

Recommendations

Immediately

 Operationalize the commitments to create the Economic and Financial Strategic Dialogue and Foreign Affairs Ministers Dialogue.

Within 12 Months

- 2) Create a strategic economic and political framework that is both specific enough to guide immediate action and flexible enough to accommodate bilateral, regional and global change for their future growth potential. This should begin with a re-evaluation and updating of the 2012 Complementarities study.
- 3) Launch negotiations for a bilateral trade liberalization agreement with China. In addition to market access gains, an agreement will build a framework of rules and common understanding that will help to increase transparency and decrease risk for Canadian manufacturers, service suppliers and investors.
- 4) Encourage Canadian businesses to expand their use of the RMB hub through education, promotion and sharing of success stories.

Within 18 Months

- 5) Join the AIIB. This will bring Canada into a productive venue to understand and possibly influence China's intra- and inter-regional development plans and help position Canadian suppliers to take advantage of Chinese infrastructure spending.
- 6) In tandem with AIIB membership, become more involved in China's One Belt One Road economic initiative.
- Re-invigorate the Asia Pacific Gateway and Corridor Initiative beyond Western Canadian transportation projects to link up with and enhance multimodal transportation links to the east, north, and south.
- 8) Eliminate the opacity from the net benefits test for investment by state-owned enterprises, focusing instead on vigilant enforcement of Canadian labour, environmental and related rules by all enterprises, regardless of the investor's origin.
- Launch a bilateral green technology project to link together sustainable energy and environment objectives (such as water conservation in energy production).
- 10) Add Canada's institutions to China's list of recommended universities.
- 11) Support China's eventual TPP inclusion with a view toward long-term inclusion in a Free Trade Area of the Asia Pacific.

Annex 1: Tabular Data

Table A: Summary of the Impacts of the CCFTA by Region										
	Baseline	Cumula	ted Chan	ge over Ba	seline	Cumulated Change over Baseline				
		CAD	millions a	t 2015 Pr	ices		perc	ent		
	2016	2016	2020	2025	2030	2016	2020	2025	2030	
GDP										
Canada	2,512,033	1,905	4,142	6,063	7,830	0.036	0.089	0.115	0.137	
China	13,199,017	2,029	4,150	4,879	5,582	0.006	0.012	0.014	0.016	
Australia	2,110,653	-71	-127	-180	-202	0	-0.001	-0.001	-0.001	
Chile	390,991	-13	-17	-21	-27	-0.001	-0.001	-0.001	-0.001	
Japan	8,317,391	-225	-574	-753	-941	0	-0.001	-0.002	-0.002	
Malaysia	459,930	-17	-43	-64	-86	-0.001	-0.002	-0.002	-0.003	
Mexico	1,732,418	-78	-74	-54	-43	-0.001	-0.001	-0.001	-0.001	
New Zealand	242,272	-7	-19	-34	-42	0	-0.001	-0.002	-0.003	
Peru	275,905	-12	-35	-44	-54	-0.001	-0.001	-0.002	-0.002	
Singapore	420,800	-35	-40	-51	-63	-0.001	-0.001	-0.002	-0.003	
United States	21,251,241	-1,592	-2,702	-2,713	-2,705	-0.001	-0.003	-0.003	-0.004	
Vietnam	208,806	-38	-142	-172	-197	-0.005	-0.022	-0.03	-0.034	
India	3,133,229	-265	-716	-1,001	-1,310	-0.001	-0.003	-0.004	-0.004	
Korea	1,909,840	-64	-160	-231	-320	0	-0.001	-0.002	-0.003	
Taiwan	687,347	-23	-46	-66	-86	0	-0.001	-0.002	-0.003	
O/APEC	2,632,339	-165	-484	-643	-796	-0.001	-0.003	-0.005	-0.007	
EU28	24,295,971	-917	-1,692	-2,059	-2,424	-0.001	-0.001	-0.001	-0.002	
ROW	15,944,617	-515	-1,519	-1,940	-2,346	0	-0.001	-0.002	-0.003	
Economic Welfare (Equ	ivalent Variation)	,							
Canada		1,190	3,181	4,454	5,783	0.054	0.131	0.16	0.183	
China		1,071	2,847	4,280	5,551	0.009	0.017	0.018	0.019	
Australia		-12	-29	-54	-75	-0.001	-0.001	-0.001	-0.001	
Chile		-4	-8	-9	-13	-0.001	-0.002	-0.001	-0.002	
Japan		-75	-214	-324	-446	-0.001	-0.003	-0.003	-0.004	
Malaysia		-7	-24	-42	-62	-0.002	-0.004	-0.006	-0.007	
Mexico		-19	-44	-55	-63	-0.001	-0.002	-0.002	-0.002	
New Zealand		-1	-5	-13	-21	-0.001	-0.002	-0.004	-0.005	
Peru		-3	-11	-21	-32	-0.001	-0.003	-0.003	-0.003	
Singapore		-15	-19	-29	-42	-0.004	-0.004	-0.005	-0.006	
United States		-485	-1,165	-1,488	-1,796	-0.003	-0.006	-0.006	-0.007	
Vietnam		-23	-101	-145	-184	-0.013	-0.043	-0.045	-0.044	
India		-70	-277	-547	-873	-0.002	-0.006	-0.007	-0.007	
Korea		-20	-67	-119	-190	-0.001	-0.003	-0.004	-0.005	

Table A: Summary of the Impacts of the CCFTA by Region										
	Baseline	Baseline Cumulated Change over Baseline Cumulated Change over Baseline								
		CAD	CAD millions at 2015 Prices					percent		
Taiwan		-7	-17	-31	-46	-0.001	-0.002	-0.004	-0.005	
O/APEC		-62	-231	-386	-556	-0.003	-0.007	-0.009	-0.01	
EU28		-227	-492	-704	-977	-0.001	-0.002	-0.002	-0.003	
ROW		-55	-426	-783	-1,216	0	-0.002	-0.002	-0.002	

Source: Author's calculations.

Table B: Sectoral Impacts in Canada: Canadian Exports and Production (CAD millions at 2015 prices)

		Base Levels			Changes due to CCFTA				
		Domestic Absorption	Total Exports	Total Output	Domestic Shipments	Exports (China)	Exports (ROW)	Exports (Total)	Total Shipments
1	Rice	511	8	519	1	0	0	0	0
2	Wheat & Cereals	7,843	12,055	19,898	56	3	-146	-143	-87
3	Fruit & Vegetables	457	6,319	6,775	-1	58	-51	7	5
4	Oilseeds & Vegetable Oil	11,600	18,770	30,370	283	1,739	-560	1,177	1,460
5	Sugar	2,869	449	3,318	7	0	-3	-3	5
6	Other Farming	17,471	5,064	22,536	239	379	-126	253	491
7	Dairy	36,479	615	37,094	91	12	-8	3	94
8	Forestry	22,474	2,677	25,151	12	-3	-1	-4	7
9	Fishing	4,096	2,098	6,194	39	62	-11	51	90
10	Fossil Fuels	195,595	115,440	311,231	286	-23	-218	-241	43
11	Mineral Products	61,446	35,239	96,791	67	63	19	80	149
12	Beef	29,431	3,448	32,878	170	331	-74	257	428
13	Pork & Poultry	14,494	4,818	19,312	72	304	-95	209	281
14	Food Products	58,421	18,352	76,773	135	302	-88	213	349
15	Beverages & Tobacco	26,590	2,430	29,021	66	19	-4	15	80
16	Textiles & Apparel	22,435	3,595	26,030	-1,411	110	166	276	-1,135
17	Leather Products	1,535	221	1,756	-86	4	7	12	-74
18	Wood Products	129,367	56,447	185,902	134	71	-123	-52	83
19	Chemicals, Rubber & Plastics	119,329	92,052	211,464	122	688	-326	362	485
20	Metal Products	127,310	97,903	225,322	38	54	-347	-294	-257
21	Automotive	78,417	98,119	176,542	216	1,422	-353	1,070	1,287
22	Transport Equipment	13,780	29,551	43,370	-36	20	-68	-48	-84
23	Electronic Equipment	23,229	10,502	33,738	-54	9	-42	-32	-86

Table B: Sectoral Impacts in Canada: Canadian Exports and Production (CAD millions at 2015 prices)

		Base Levels			Changes due to CCFTA				
		Domestic Absorption	Total Exports	Total Output	Domestic Shipments	Exports (China)	Exports (ROW)	Exports (Total)	Total Shipments
24	Machinery & Equipment	63,286	57,287	120,604	-59	584	-332	252	194
25	Other Manufacturing	101,541	11,467	113,014	127	4	-50	-46	82
26	Other Services	1,126,235	10,048	1,136,283	3,149	-4	-47	-50	3,098
27	Construction	478,762	909	479,671	1,544	28	-3	24	1,568
28	Trade	616,411	8,494	624,905	1,810	-5	-34	-40	1,771
29	Transportation Services	145,419	40,095	185,515	314	666	-70	596	909
30	Communications	119,897	4,769	124,667	291	16	-19	-3	288
31	Financial Services	268,823	17,902	286,725	669	17	-71	-54	615
32	Business Services	498,653	45,492	544,145	1,068	810	-193	617	1,685
33	Recreation	87,252	12,986	100,238	197	-4	-44	-47	149
	Total	4,511,459	825,622	5,337,745	9,552	7,734	-3,318	4,417	13,971

Source: Author's calculations.

Table C: Impact of the CCFTA on Canada – Macroeconomic Indicators								
	2016	2020	2025	2030				
Economic Welfare (percent)	0.054	0.131	0.16	0.183				
Household Income (CAD millions at 2015 prices)	1,190	3,181	4,454	5,783				
GDP Volume (percent)	0.036	0.089	0.115	0.137				
Consumption (percent)	0.062	0.155	0.183	0.205				
Government Expenditure (percent)	0.028	0.072	0.098	0.12				
Investment (percent)	0.069	0.161	0.193	0.217				
Global Exports of Goods & Services (percent)	0.117	0.326	0.374	0.407				
Global Imports of Goods & Services (percent)	0.196	0.522	0.589	0.627				
Trade Balance (CAD millions at 2015 prices)	-227	-527	-501	-452				
Capital Stock	0	0.027	0.071	0.109				
Unskilled Labour	0.043	0.109	0.128	0.141				
Skilled Labour	0.038	0.093	0.107	0.117				
Terms of Trade	0.042	0.105	0.125	0.134				
CPI	0.02	0.009	0.038	0.06				

Source: Author's calculations.

Table D: Impact of the CCFTA on China – Macroeconomic Indicators								
	2016	2020	2025	2030				
Economic Welfare (percent)	0.009	0.017	0.018	0.019				
Household Income (CAD millions at 2015 prices)	1,071	2,847	4,280	5,551				
GDP Volume (percent)	0.006	0.012	0.014	0.016				
Consumption (percent)	0.007	0.014	0.015	0.016				
Government Expenditure (percent)	0.007	0.011	0.014	0.015				
Investment (percent)	0.008	0.017	0.02	0.021				
Global Exports of Goods & Services (percent)	0.029	0.069	0.077	0.081				
Global Imports of Goods & Services (percent)	0.039	0.097	0.102	0.103				
Trade Balance (CAD millions at 2015 prices)	97	-25	-162	-296				
Capital Stock	0	0.005	0.011	0.015				
Unskilled Labour	0.005	0.013	0.014	0.014				
Skilled Labour	0.005	0.013	0.013	0.013				
Terms of Trade	0.008	0.015	0.013	0.012				
CPI	0.009	0.011	0.006	0.003				

Source: Author's calculations.

References

- ABC News. 2015. "China-Australia Free Trade Agreement: Pros and cons." Australia Broadcasting Corporation. 20 October. http://www.abc.net.au/news/2015-06-17/china-australia-free-trade-agreement-pros-and-cons/6553680
- Agreement between the Government of Canada and the Government of the People's Republic of China for the Promotion and Reciprocal Protection of Investments, signed 9 September 2012. Entered into force 1 October 2014.
- Agriculture and AgriFood Canada. 2014. "Inside China The Fish and Seafood Trade." Market Access Secretariat, Global Analysis Report. November. http://www5.agr.gc.ca/resources/prod/Internet-Internet/MISB-DGSIM/ATS-SEA/PDF/6565-eng.pdf
- Agriculture and AgriFood Canada. 2015. "Harper Government secures access for fresh B.C. blueberries to China." News Release (Archived). 24 June. http://news.gc.ca/web/article-en.do?nid=991209
- Airbus. 2014. "China needs over 5,300 new aircraft in the next 20 years." 10 December. http://www.airbus.com/presscentre/pressreleases/press-release-detail/detail/china-needs-over-5300-new-aircraft-in-the-next-20-years/
- Analytica Advisors Inc. 2014. "2014 Canadian Clean Technology Industry Report." Ontario Clean Tech Alliance. http://static1.1.sqspcdn.com/static/f/751675/24487377/1394467819890/CTIR_ES_2014_EN.pdf?token=eg5MnEH6zB%2BM WnTp%2BnBY%2F0hxC5o%3D
- Babad, Michael. 2015. "Canada losing high-paying jobs for first time since the recession." Globe and Mail. 11 November. http://www.theglobeandmail.com/report-on-business/top-business-stories/canada-losing-high-paying-jobs-for-first-time-since-recession/article27205308/
- Bloomberg Business. 2015. "Roubini says Chinese Economy Will See Bumpy Landing." *Bloomberg Business Video*. July 30. www.bloomberg.com/news/videos/2015-07-30/roubini-says-chinese-economy-will-see-bumpy-landing-
- Bloomberg News. 2015. "China to Boost \$100 Billion Green Bond Market for Renewables." Bloomberg Business. November 2. http://www.bloomberg.com/news/articles/2015-11-03/china-to-boost-100-billion-green-bond-market-for-clean-energy
- Bremmer, Ian and Nouriel Roubini. 2011. "A G-Zero World: The New Economic Club Will Produce Conflict, Not Cooperation." Foreign Affairs. 31 January. https://www.foreignaffairs.com/articles/2011-01-31/g-zero-world
- Burney, Derek H. and Fen Osler Hampson. 2014. *Brave New Canada: Meeting the Challenge of Changing World*. Queen's University Press. 1 January.
- Busza, Eva, Kenny Zhang, Nathan Allen, and Pauline Stern. 2014. "Canadian Businesses in China Survey 2014." Asia Pacific Foundation of Canada. 9 September. https://www.asiapacific.ca/surveys/survey-report/canadian-businesses-chinasurvey-2014
- Cattaneo, Claudia. 2014. "Why China's mood is souring on Canada's oil patch." Financial Post. 27 July. http://business. financialpost.com/news/energy/why-chinas-mood-is-souring-on-canadas-oil-patch
- CBC News. 2012. "Manitoba pigs fly to China on a cargo plane." CBC News: Manitoba. July. http://www.cbc.ca/news/canada/manitoba-pigs-fly-to-china-on-a-cargo-plane-1.1194235
- Centre for International Economics. 2008. "Estimating the impact of an Australia-China trade and investment agreement: 2008 economic modelling update." Prepared for the Australia-China Business Council. November. http://acbc.com.au/admin/images/uploads/Copy3report_fta_modelling.pdf
- Chin, Gregory. 2011. "Wolf at the Door: What Happened to the Predictions of Doom?" Looking back, looking forward: China and the World Trade Organization 10 years after accession. Centre for International Governance Innovation. 19 May. https://www.cigionline.org/publications/2011/5/wolf-door-what-happened-predictions-doom
- China.gc.ca. "Bilateral Relations." *Government of Canada*. Last modified October 28, 2015. http://www.canadainternational.gc.ca/china-chine/bilateral_relations_bilaterales/index.aspx?lang=eng

- Clifford, Mark. 2015. "China's Economic Slowdown: We may have seen peak coal." Forbes: Asia. September 3. http://www.forbes.com/sites/mclifford/2015/09/03/chinas-economic-slowdown-we-may-have-seen-peak-coal/
- Department of Foreign Affairs, Trade and Development Canada. 2013. "Canada-China Economic Complementarities Study." Last modified September 5, 2013. http://www.international.gc.ca/trade-agreements-accords-commerciaux/agr-acc/china-chine/study-comp-etude.aspx?lang=eng
- Department of Foreign Affairs, Trade and Development Canada, Canada's Free Trade Agreements. Last modified November 9, 2015. http://www.international.gc.ca/trade-agreements-accords-commerciaux/agr-acc/fta-ale.aspx?lanq=eng
- Department of Foreign Affairs, Trade and Development Canada. "Our China Team." Our Offices. Last updated 4 November 2015. http://www.canadainternational.gc.ca/china-chine/offices-bureaux/ambassador-ambassadeur.aspx?lang=eng
- Department of Foreign Affairs and Trade Australia. 2015. "ChAFTA: Outcomes at a glance." *China-Australia Free Trade Agreement: FTA Information and factsheets*. Last modified August 26, 2015. http://dfat.gov.au/trade/agreements/chafta/fact-sheets/Pages/key-outcomes.aspx
- Department of Foreign Affairs and Trade Australia. 2015. "China-Australia Free Trade Agreement A Snapshot." China-Australia Free Trade Agreement: FTA Information and factsheets. Last modified August 26, 2015. http://dfat.gov.au/trade/agreements/chafta/fact-sheets/Documents/chafta-snapshot.pdf
- Department of Foreign Affairs and Trade Australia. 2015. "China-Australia Free Trade Agreement Fact Sheet: Investment."

 China-Australia Free Trade Agreement: FTA Information and factsheets. Last modified August 26, 2015. http://dfat.gov.au/trade/agreements/chafta/fact-sheets/Documents/fact-sheet-investment.pdf
- Department of Foreign Affairs and Trade Australia. 2015. "China-Australia Free Trade Agreement Fact Sheet: Trade in Services." China-Australia Free Trade Agreement: FTA Information and factsheets. Last modified August 26, 2015. http://dfat.gov.au/trade/agreements/chafta/fact-sheets/Documents/fact-sheet-trade-in-services.pdf
- Dixon, Peter B. 2007. "The Australia-China Free Trade Agreement: Some Modelling Issues." *Journal of Industrial Relations* vol. 49 no. 5. November. http://jir.sagepub.com/content/49/5/631.abstract
- Dobson, Wendy. 2011. "Canada, China, and Rising Asia: A Strategic Proposal." Canadian Council of Chief Executives and Canada China Business Council. 25 October. http://www.ceocouncil.ca/wp-content/uploads/2011/10/Strategic-proposal-ENGLISH-25-oct-low-resolution.pdf
- Dobson, Wendy and Paul Evans. 2015. "The Future of Canada's Relationship with China." *Institute for Research on Public Policy*. 17 November. http://irpp.org/wp-content/uploads/2015/11/policy-horizons-2015-11-17.pdf
- Evans, Paul. 2005. "A Strategic Partnership With China: What's in a Name?" Asia Pacific Council of Canada. September 29. http://www.asiapacific.ca/op-eds/strategic-partnership-china-whats-name
- Evans, Paul. 2015. "Close Encounters: How best to deal with a rising China." *Literary Review of Canada*. July-August 2015. 17 August. http://reviewcanada.ca/magazine/2015/07/close-encounters-2/
- Falk, Robert and Jasmine Wee. 2014. "China's New Environmental Protection Law." Client Alert. Morrison & Foerster LLP. 30 September. http://www.mondaq.com/x/345932/Environmental+Law/Chinas+New+Environmental+Protection+Law
- Free Trade Agreement between the Government of Australia and the Government of the People's Republic of China [ChAFTA], signed 17 June 2015. Entered into force 20 December 2015. (Cth).
- Godement, François. 2012. "China at the Crossroads." European Council on Foreign Relations. April. http://www.ecfr.eu/publications/summary/china_at_the_crossroads_are_the_reformers_winning_the_argument
- Goldfarb, Danielle and Sui Sui. 2014. "Not for Beginners: Should SMEs Go to Fast-Growth Markets?" *Briefing*. Conference Board of Canada. 6 February. http://www.conferenceboard.ca/economics/hot_eco_topics/default/14-02-06/not_for_beginners_should_small_players_go_to_fast-growth_markets.aspx
- Hansen, James and Fred Gale. 2014. "China in the Next Decade: Rising Meat Demand and Growing Imports of Feed." *United States Department of Agriculture*. April 7. http://www.ers.usda.gov/amber-waves/2014-april/china-in-the-next-decade-rising-meat-demand-and-growing-imports-of-feed.aspx#.VIS4HXarTIU

- Investment Canada Act. R.S.C., 1985, c. 28 (1st Supp.).
- Industry Canada. Trade Data Online. http://www.ic.gc.ca/eic/site/tdo-dcd.nsf/eng/Home
- International Monetary Fund. 2014. World Economic Outlook Database 2014. https://www.imf.org/external/pubs/ft/weo/2014/02/weodata/index.aspx
- Karunagoda, Kamal, Douglas Hedley, and Al Mussell. 2015. "Canadian Dairy Exports: The Knowns, Unknowns, and Uncertainties." *Agri-Food Economic Systems*. June. http://www.agrifoodecon.ca/uploads/userfiles/files/dairy%20 export%20briefing%20note%20june-15.pdf
- Kirby, Jason. 2015. "5 depressing facts about Canada's exports." *Macleans*. 11 May. http://www.macleans.ca/economy/economicanalysis/5-depressing-facts-about-canadas-exports/
- Kohli, Harinder, Ashok Sharma, and Anil Sood. 2011. "Realizing the Asian Century: A Strategic Framework" in H. Kohli, A. Sharma, and A. Sood (Eds.), *Asia 2050: Realizing the Asian Century*. Sage Publications. 63-70. 8 September.
- Kronby, Matthew. 2015. "The Practical Benefits (and Limitations) of the Canada China FIPA." Canada China Business Forum. November. http://www.ccbc.com/wp-content/uploads/2015/11/2015AGM-MAGAZINE1.pdf
- Kumar, Kalyan. 2015. "Canada's Saputo to Buy Australian Cheese Firm LDD." International Business Times. 4 March. http://www.ibtimes.com.au/canadas-saputo-buy-australian-cheese-firm-ldd-1426450
- Lee, Tim. 2015. "China's growing thirst for dairy heralds golden era for Australian farmers, analysts say." ABC News. 13 June. http://www.abc.net.au/news/2015-06-14/chinese-dairy-boom-heralds-golden-era-for-farmers/6539444
- Lok, Eddy and Li Na. 2015. "Canada's visa process affects Chinese tourists." *China Daily USA*. 3 May. http://usa.chinadaily.com.cn/epaper/2013-05/03/content_16472311.htm
- Lumsden, Andrew. 2015. "The "National Interest Test" and Australian Foreign Investment Laws." *University of New South Wales Australia*. 15 July. http://clmr.unsw.edu.au/article/market-conduct-regulation/state-capital/the-%E2%80%9Cnational-interest-test%E2%80%9D-and-australian-foreign-investment-laws
- Manulife. 2015. "Manulife in Mainland China." Fact Sheet. August. https://www.manulife.com/public/files/201/1/FactSheetChinaCombined.pdf
- McKinsey & Company. 2014. "Canada-China relations: Keeping up the momentum." Canadian Council of Chief Executives. June. http://www.ceocouncil.ca/wp-content/uploads/2014/06/June-2014-Keeping-up-the-momentum-CCCE.pdf
- Minister for Trade and Investment. 2014. "Australia's exports to China exceed \$100 billion in 2013." Media release, Australia Trade Ministry. 21 May.
- Mouawad, Jad. 2015. "Chinese Rail Firm Makes Inroads with U.S. Factory and Boston Transit Deal." New York Times. 3 September. http://www.nytimes.com/2015/09/04/business/china-railway-crrc-boston-transit.html
- Mulroney, David. 2015. Middle Power, Middle Kingdom: What Canadians Need to Know About China in the 21st Century.

 Toronto: Allen Lane.
- National Bureau of Statistics of China. 1996. "Value of Imports and Exports by Category of Commodities (Customs Statistics)." China Statistical Yearbook 1996. Accessed 13 October 2015.
- National Bureau of Statistics of China. 2014. "Value of Imports and Exports of Goods by HS Section and Division." *China Statistical Yearbook 2014*. Accessed 13 October 2015.
- Natural Resources Canada. Forest products and applications. Last modified 17 November 2015. http://www.nrcan.gc.ca/forests/industry/products-applications/13317
- Organisation of Economic Co-operation and Development. FDI Regulatory Restrictiveness Index. http://www.oecd.org/investment/fdiindex.htm
- People's Daily Online. 2014. "The Silk Road From Past to the Future." 11 March. http://en.people.cn/98649/8562370.html

- Petri, Peter A., Michael G. Plummer, and Fan Zhai, "The Effects of a China-U.S. Free Trade and Investment Agreement."

 Bridging the Pacific: Toward Free Trade and Investment Between China and the United States (2014). http://papers.srn.com/sol3/papers.cfm?abstract_id=2513839
- Purdue University. 2014. Global Trade Analysis Project (GTAP). Last modified on 8 August 2014. https://www.gtap.agecon.purdue.edu/models/current.asp
- Roslyn Kunin & Associates, Inc. 2012. "Economic Impact of International Education in Canada -- An Update." Department of Foreign Affairs and International Trade Canada. May. http://www.international.gc.ca/education/assets/pdfs/economic_impact_en.pdf
- Roy, Stacey. 2014. "Doing More Business with China: Why Canada Needs a Renminbi Hub." *Chamber Blog*. The Canadian Chamber of Commerce. October. http://www.chamber.ca/media/blog/141020-doing-more-business-with-china-why-canada-needs-a-renminbi-hub/
- Salidjanova, Nargiza. 2015. "China's Trade Ambitions: Strategy and Objectives behind China's Pursuit of Free Trade Agreements." Staff Research Report. U.S.-China Economic and Security Review Commission. 28 May. http://origin.www.uscc.gov/sites/default/files/Research/China%27s%20Trade%20Ambitions%20-%2005.28%2015.pdf
- Sally, Razeen. 2011. "Chinese Trade Policy After (Almost) Ten Years in the WTO: A Post-Crisis Stocktake." European Centre for International Political Economy. February. http://www.ecipe.org/app/uploads/2014/12/chinese-trade-policy-after-almost-ten-years-in-the-wto-a-post-crisis-stocktake.pdf
- Schroder, Paul and Stuart Fuller. 2014. "ChAFTA 2014: The winners, the thresholds and the opportunities." *News & Insights: Analysis of China Australia FTA*. King & Wood Mallesons. 20 November. http://www.kwm.com/en/knowledge/insights/chafta-2014-the-winners-the-thresholds-and-the-opportunities-20141117
- Scutt, David. 2015. "China's rising middle class will create opportunities the world has never seen before." *Business Insider*. 14 May. http://uk.businessinsider.com/chinas-rising-middle-class-will-create-opportunities-the-world-has-never-seen-before-2015-5
- Sharpe, Adam and Sandra Boga. 2015. "Chinese demand remains key to global oilseed trade." *The Public Ledger.* 17 April. https://www.agra-net.com/agra/public-ledger/interviews/interview-chinese-demand-remains-key-to-global-oilseed-trade-476290.htm
- Shmuel, John. 2015. "Renminbi trading hub opens in Toronto." Financial Post. 23 March. http://business.financialpost.com/investing/renminbi-trading-hub-opens-in-toronto
- Siekierski, BJ and Kelsey Johnson. 2015. "Fast announces blueberry market access deal with China." *iPolitics*. 24 June. http://ipolitics.ca/2015/06/24/fast-announces-blueberry-market-access-deal-with-china/
- Somwanshi, Rohan. 2014. "Coal exporters not backing down despite glut: Could China enter the market too?" Institute for Energy Economics and Financial Analysis. 30 July. http://ieefa.org/coal-exporters-not-backing-down/
- Statistics Canada. "Immigrant languages in Canada." *Census Program: 2011 Analytical Products*. Last modified January 14, 2014. https://www12.statcan.gc.ca/census-recensement/2011/as-sa/98-314-x/98-314-x2011003_2-enq.cfm
- Statistics Canada. "International investment position, Canadian direct investment abroad and foreign direct investment in Canada." Table 376-0051. http://www5.statcan.gc.ca/cansim/a26?lang=eng&id=3760051 Accessed July 27, 2015.
- Statistics New Zealand. "Exports for Overseas Merchandise Trade (fob NZ\$): Country of Destination by Commodity and Period." Table 7311. http://nzdotstat.stats.govt.nz/wbos/Index.aspx?DataSetCode=TABLECODE7311#
- Sun, Kerry. 2015. "China-Australia Free Trade Agreement: Implications for Canada." China Institute, University of Alberta. March. https://era.library.ualberta.ca/downloads/9w032356b
- The Asian Infrastructure Investment Bank. 2015. "Fifty Countries Sign the Articles of Agreement for the Asian Infrastructure Investment Bank." The Multilateral Interim Secretariat. 29 June. http://www.aiib.org/html/2015/NEWS 0629/11.html
- Tiezzi, Shannon. 2015. "Urbanization with Chinese Characteristics." *The Diplomat*. 12 February. http://thediplomat. com/2015/02/urbanization-with-chinese-characteristics/

- Turner, Frank, Shuli Rodal, Christopher Murray, Michelle Lally, Peter Glossop, and Peter Franklyn. 2012. "New Rules for Foreign Investment by State-Owned Enterprises Do They Strike the Right Balance?" Osler. 9 December. https://www.osler.com/en/resources/cross-border/2012/new-rules-for-foreign-investment-by-state-owned-en
- Welitzkin, Paul. 2015. "Trudeau Victory May Bolster Chances for FTA with China." China Daily News. October 21. http://www.chinadaily.com.cn/world/2015-10/21/content_22247156.htm
- Wilson, Jeffrey. 2015. "China-Australia trade deal a compromised victory." *Opinion*. Australia Broadcasting Corporation. 18 June. http://www.abc.net.au/news/2015-06-19/wilson-china-australia-trade-deal-a-compromised-victory/6557966
- Wong, Edward. 2015. "China aims for 6.5% Economic Growth Over Next 5 Years, Xi Says," New York Times. November 3. http://www.nytimes.com/2015/11/04/world/asia/china-economic-growth-xi.html?_r=0
- World Bank. World Integrated Trade Solution. http://wits.worldbank.org/Default.aspx?lang=en
- World Trade Organization. 2015. "China Anti-Dumping Measures on Imports of Cellulose Pulp from Canada." *Dispute Resolution: Dispute DS483*. Last modified 4 May 2015. https://www.wto.org/english/tratop_e/dispu_e/cases_e/ds483_e.htm

